





PROJECT:

# PROPOSED REHABILITATION OF MARKA DISTRICT CENTER

-MARKA TOWN-

IMPLMENTED BY:



A NATION IS BUILT BY ITS PEOPLE



**SIGNED & STAMPED:** 

\_\_\_\_\_



All dimensions are in mm unless stated Ar discrepancies in the drawings should be reported to the consultants before the contractor commences work on site.
All drawings and concepts remain the property of IOM

Proposed MARKA DISTRICT CENTER REHABILITATION.
- MARKA TOWN

COORDINATES	
Latitude	1°42'54.0192"N
Longitude	44° 46'9.5874"E

awing Title:		SITE LOCATION
ate: 08/08/2019		
le: 1:100	<u>Drawing No:</u>	sheet No:
igned by: Eng. Abdirisak Dirie	Project No:	03/16
	IOM Grant No:	



#### **EXISTING VIEW**

- -The wall are faded out of paint and patches of wall are eroded around the windows
- -The plinth had been worn out hence cracking off at the base of the building
- -The windows are full of rust and some glass panes are broken and some window members broken like window
- -The existing Roof structure of the main building was damaged and it needs to be replaced.





#### PROPOSED REHABILITATIONS

- -The walls to be cleaned, filled with approved cement at the eroded patches, plastered and painted to approval
- -The windows to be replace with Almunium windows while maintianing the existing window openings
- -The plinth at the base of the building to be cleaned, filled with approved cenment, plastered and painted to approval
- -Replace and install new roof structure as per architects approvals



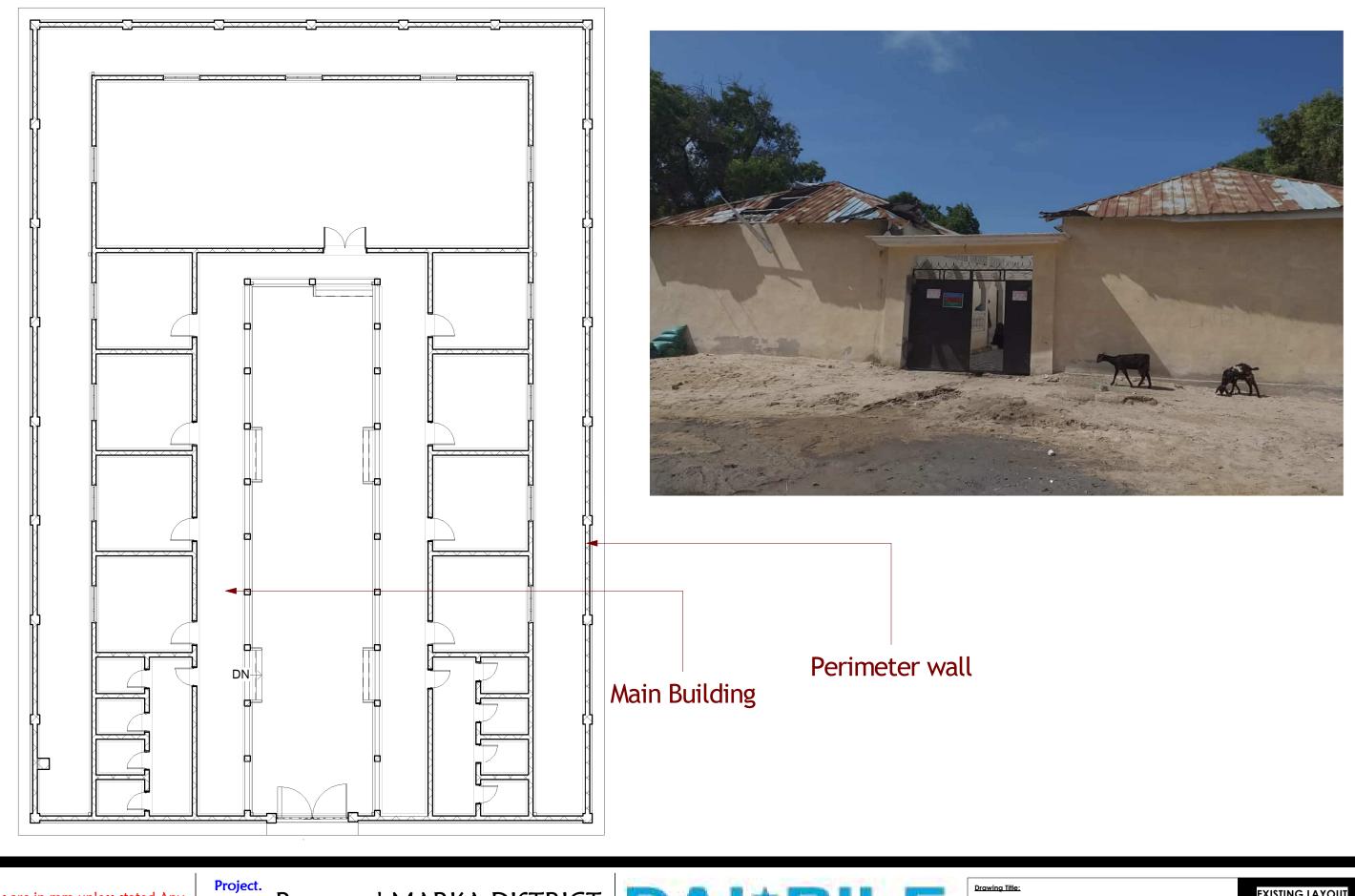
#### NOTES

All dimensions are in mm unless stated Any discrepancies in the drawings should be reported to the consultants before the contractor commences work on site.
All drawings and concepts remain the property of IOM

Project.



Drawing Title:		SITE PHOTOS
<u>Date:</u> 08/08/2019		
Scale:	<u>Drawing No:</u>	sheet No:
Designed by: Eng Abdirisak Dirie	Project No:	04/16
	IOM Grant No:	



All dimensions are in mm unless stated Any discrepancies in the drawings should be reported to the consultants before the contractor commences work on site.
All drawings and concepts remain the property of IOM



	EXISTING LAYOUT
Drawing No:	sheet No:
Project No:	05/16
IOM Grant No:	
	Project No:



All dimensions are in mm unless stated Any discrepancies in the drawings should be reported to the consultants before the contractor commences work on site.
All drawings and concepts remain the property of IOM

Project

Proposed MARKA DISTRICT CENTER REHABILITATION
- MARKA DISTRICT-



Drawing Title:			3D RENDER 1
<u>Date:</u> 08/08/201	9		OD KENDER T
Scale:	-	Drawing No:	sheet No:
Designed by:	Eng Abdirisak Dirie	Project No:	06/16

IOM Grant No:



All dimensions are in mm unless stated Any discrepancies in the drawings should be reported to the consultants before the contractor commences work on site.
All drawings and concepts remain the property of IOM


Project

Proposed MARKA DISTRICT CENTER REHABILITATION
- MARKA DISTRICT-



Drawing Title:			3D RENDER 2
<u>Date:</u> 08/08/2019			
Scale:	-	<u>Drawing No:</u>	sheet No:
Designed by:	Eng Abdirisak Dirie	Project No:	07/16

IOM Grant No:







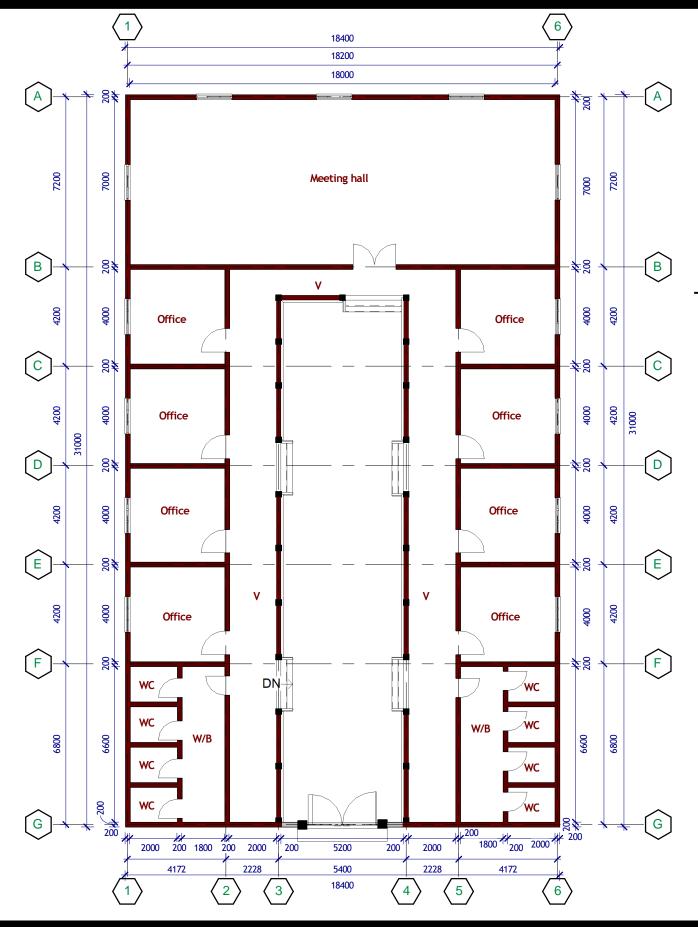


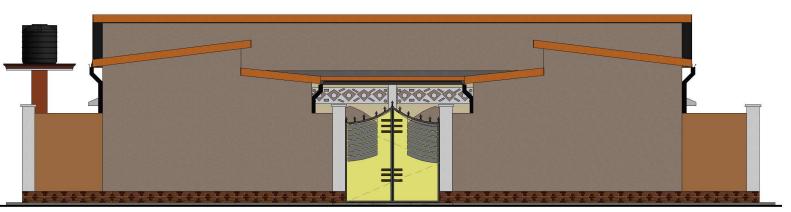
All dimensions are in mm unless stated Any discrepancies in the drawings should be reported to the consultants before the contractor commences work on site.
All drawings and concepts remain the property of IOM

Project



Drawing Title:		3D RENDER 3
<u>Date:</u> 08/08/2019		
Scale:	<u>Drawing No:</u>	sheet No:
Designed by: Eng Abdirisak Dirie	Project No:	08/16
	IOM Grant No:	





# **Front Elevation**



 The walls to be cleaned, filled with approved cement at the eroded patches, plastered and painted to approval

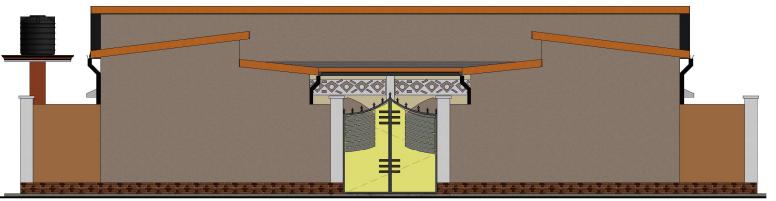
#### NOTES

All dimensions are in mm unless stated Any discrepancies in the drawings should be reported to the consultants before the contractor commences work on site. All drawings and concepts remain the property of IOM

Project

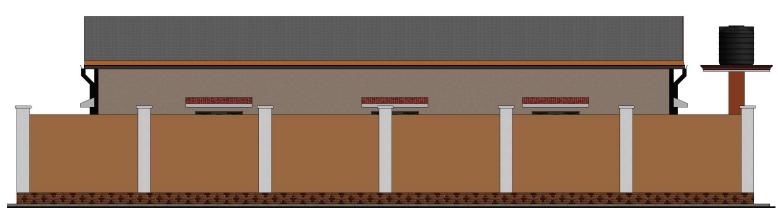


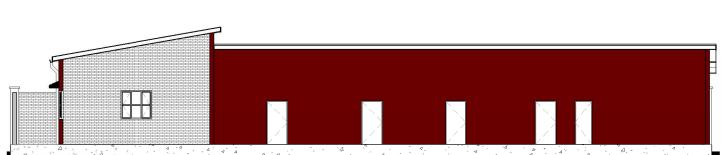
	<u>Drawing Title:</u> <u>Date:</u> 08/08/2019		MAIN BUILDING FLOOR PLAN
-	Scale: - Designed by: Eng Abdirisak Dirie	<u>Project No:</u>	sheet No: 09/16
		IOM Grant No:	



**South Elevation** 

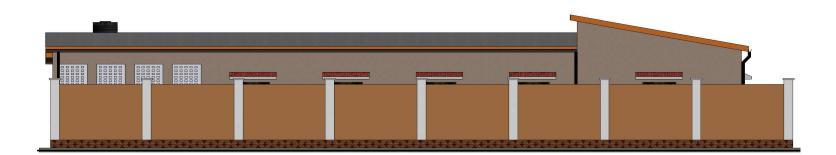
**West Elevation** 





**North Elevation** 

Section 01



**East Elevation** 

All dimensions are in mm unless stated Any discrepancies in the drawings should be reported to the consultants before the contractor commences work on site.
All drawings and concepts remain the property of IOM

Project



Drawing Title:  Date: 08/08/2019		Elevations & Sections
Scale:	Drawing No:	sheet No:
Designed by: Eng Abdirisak Dirie	Project No:	10/16
	IOM Grant No:	
	1	

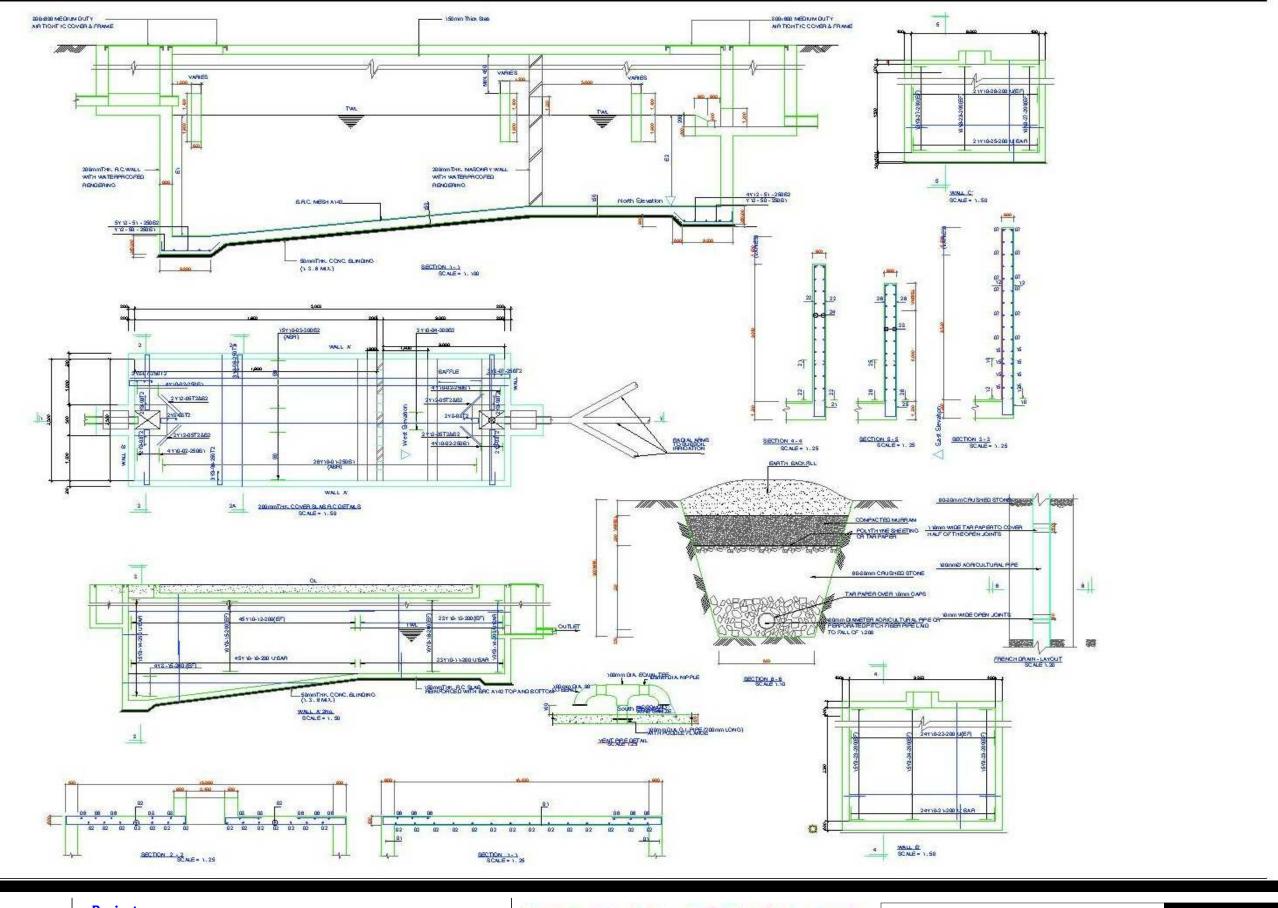


All dimensions are in mm unless stated Any discrepancies in the drawings should be reported to the consultants before the contractor commences work on site.
All drawings and concepts remain the property of IOM

Project



<u>Drawing Title:</u>		3D RENDER
<u>Date:</u> 08/08/2019		
Scale:	Drawing No:	sheet No:
Designed by: Eng Abdirisak Dirie	Project No:	11/16
	IOM Grant No:	



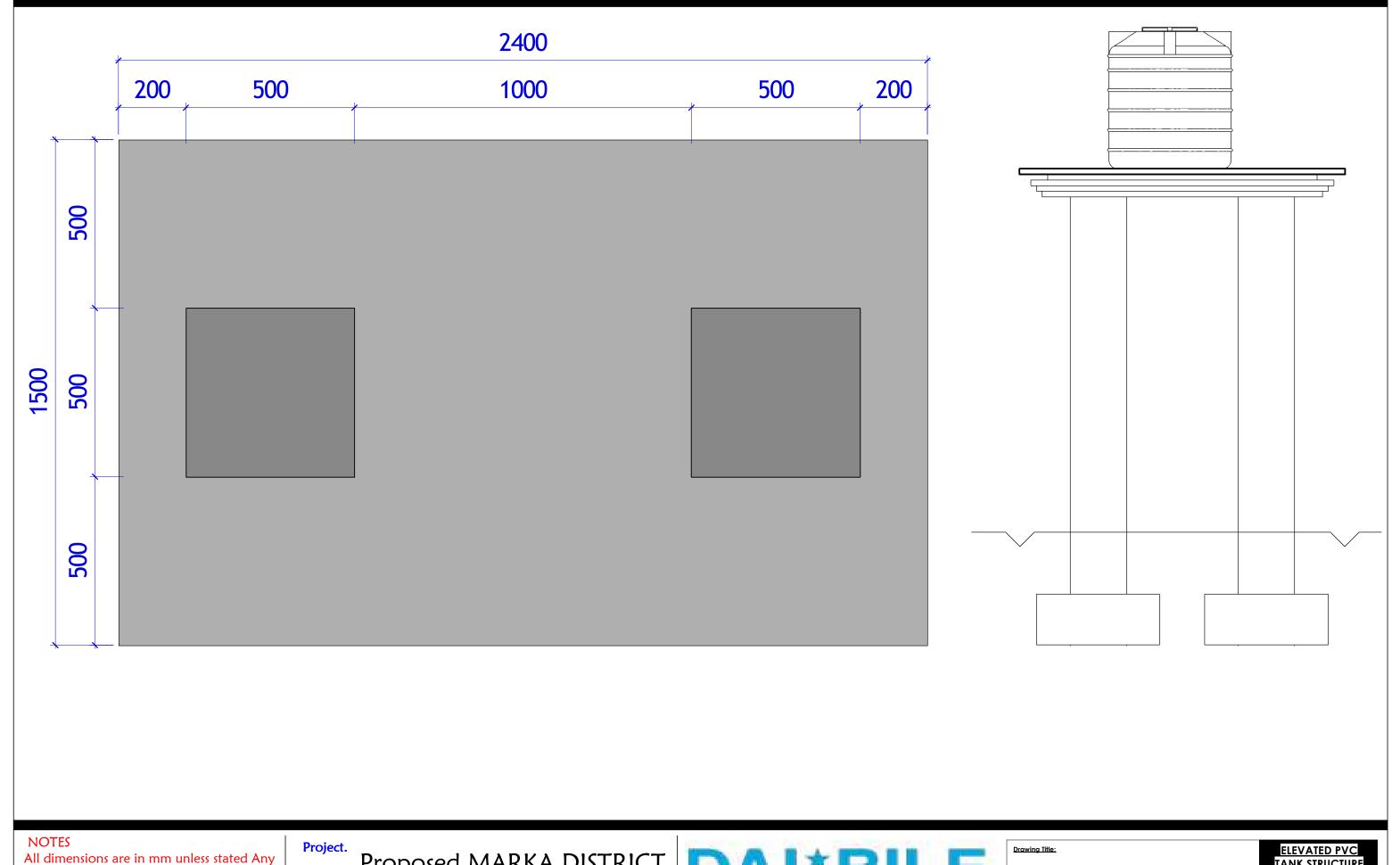
All dimensions are in mm unless stated Any discrepancies in the drawings should be reported to the consultants before the contractor commences work on site.
All drawings and concepts remain the property of IOM

Proposed MARKA DISTRICT CENTER REHABILITATION.

- MARKA DISTRICT



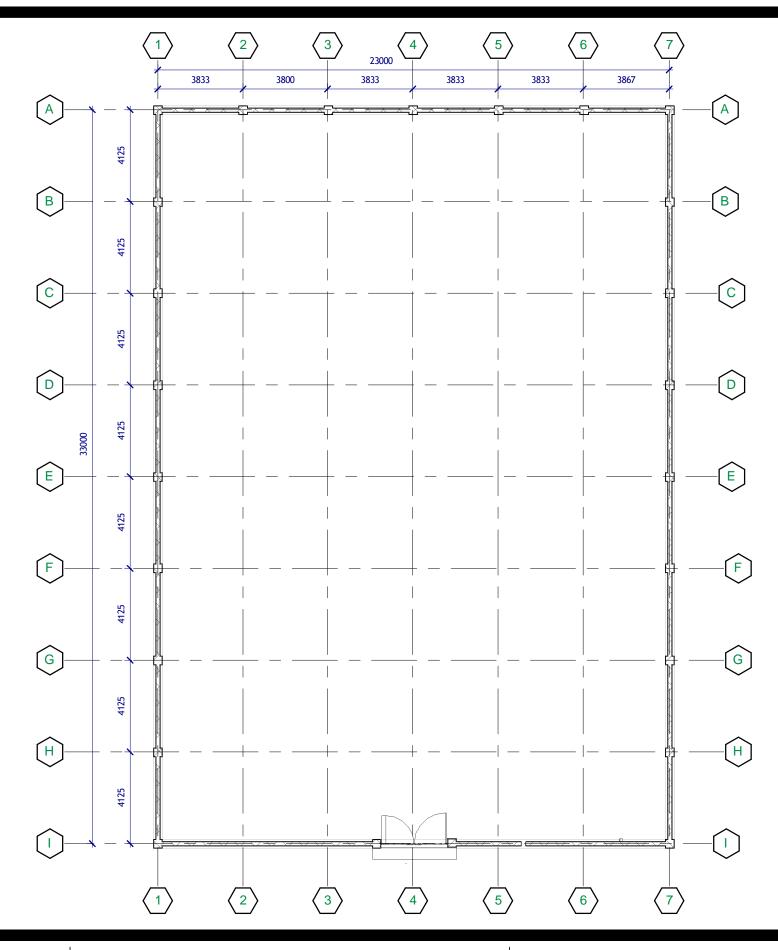
<u>Drawing Title:</u>			
<u>Date:</u>			SEPTIC TANK & SOAK BIT
<del>Juic.</del>			
Scale:	1:100	Drawing No:	sheet No:
Drawn by:	Eng Abdirisak Dirie	Project No:	12/16
2,2,	Ling Abullisuk Dille	Hojeci No.	12/10
		IOM Grant No:	



All dimensions are in mm unless stated Any discrepancies in the drawings should be reported to the consultants before the contractor commences work on site.
All drawings and concepts remain the property of IOM



<u>Drawing Title:</u> <u>Date:</u> 08/08/2019		ELEVATED PVC TANK STRUCTURE
Scale:	Drawing No:	sheet No:
Designed by: Eng. Abdirisak Dirie	<u>Project No:</u>	13/16
	IOM Grant No:	

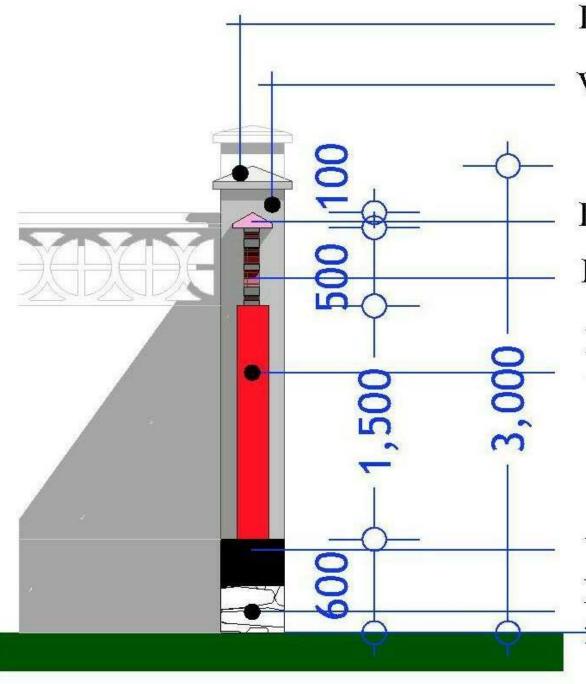


All dimensions are in mm unless stated Any discrepancies in the drawings should be reported to the consultants before the contractor commences work on site.
All drawings and concepts remain the property of IOM

Project



Drawing Title: Date: 08/08/2019		PERIMETER WALL FLOOR PLAN
Scale:	Drawing No:	sheet No:
Designed by: Eng Abdirisak Dirie	Project No:	14/16
	IOM Grant No:	
	1	



PCC coping all round

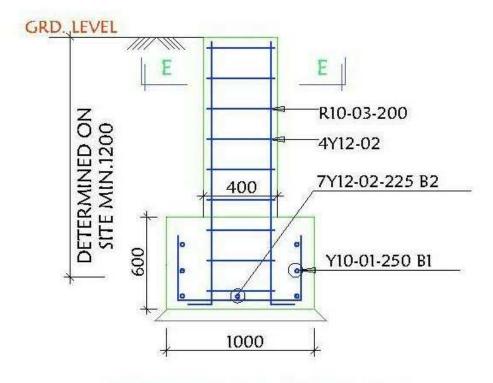
**VRC Columns** 

PCC coping all round

PCC vents

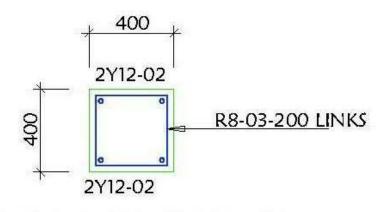
Hollow block walling with plaster and paint

VRC ground beam Rubble stone foundation walling



# FOOTING DETAILS

**SCALE 1:25** 



# COLUMN DETAILS

**SCALE 1:25** 

#### NOTES

All dimensions are in mm unless stated Any discrepancies in the drawings should be reported to the consultants before the contractor commences work on site.
All drawings and concepts remain the property of IOM

#### Project



<u>Drawing Title:</u>			<b>BOUNDARY WALL</b>
<u>Date:</u>	_		Structural
Scale:	1:100	Drawing No:	sheet No:
Drawn by:	Eng Abdirisak Dirie	<u>Project No:</u>	15/16
		IOM Grant No:	



All dimensions are in mm unless stated Any discrepancies in the drawings should be reported to the consultants before the contractor commences work on site.
All drawings and concepts remain the property of IOM

Project



<u>Drawing Title:</u>		3D RENDER
<u>Date:</u> 08/08/2019		
Scale:	Drawing No:	sheet No:
Designed by: Eng Abdirisak Dirie	Project No:	16/16
	IOM Grant No:	