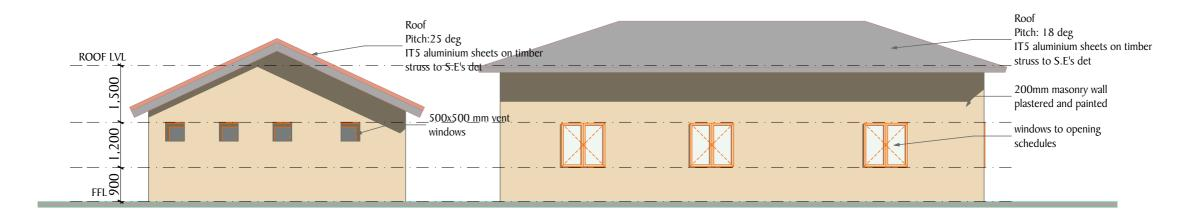
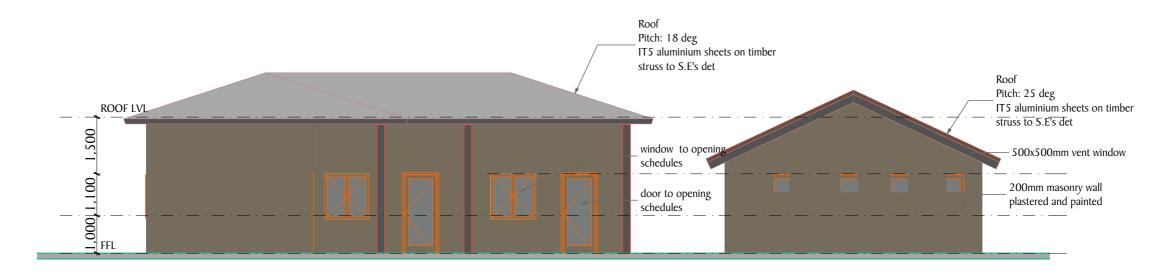


SHEET N<sup>©</sup>.



E-05 Elevation 1:100



E-07 Elevation 1:100

NOTES

All dimensions are in mm unless stated Any discrepancies in the drawings should be reported to the consultants before the contractor commences work on site. All drawings and concepts remain the property of IOM

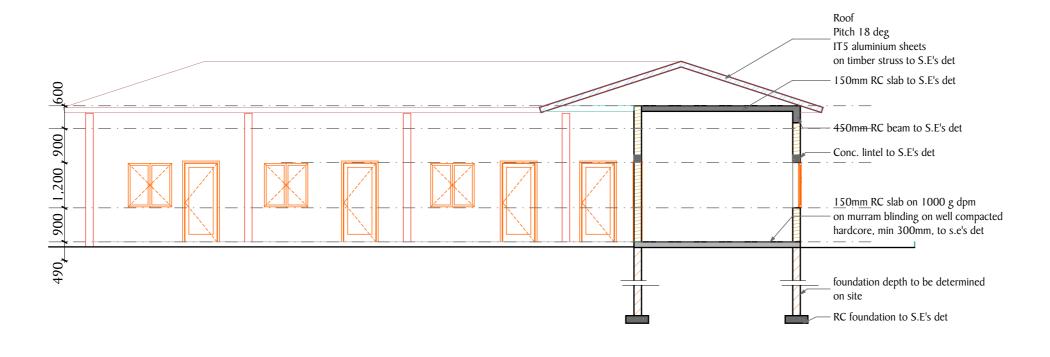






Scale 1:100	Drawing title ELEV 05 & 07
Date September 2018	Drawing No.
	Project No.
Drawn By: OM	
Reviewed and Approved by:	





**Building Section** 

All dimensions are in mm unless stated Any discrepancies in the drawings should be reported to the consultants before the contractor commences work on site. All drawings and concepts remain the property of IOM PROPOSED KISMAYO FEMALE
TRANSITION CENTRE

S-03




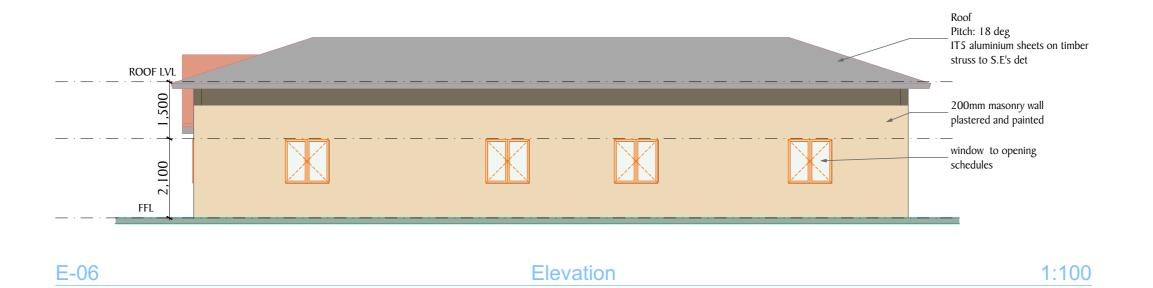


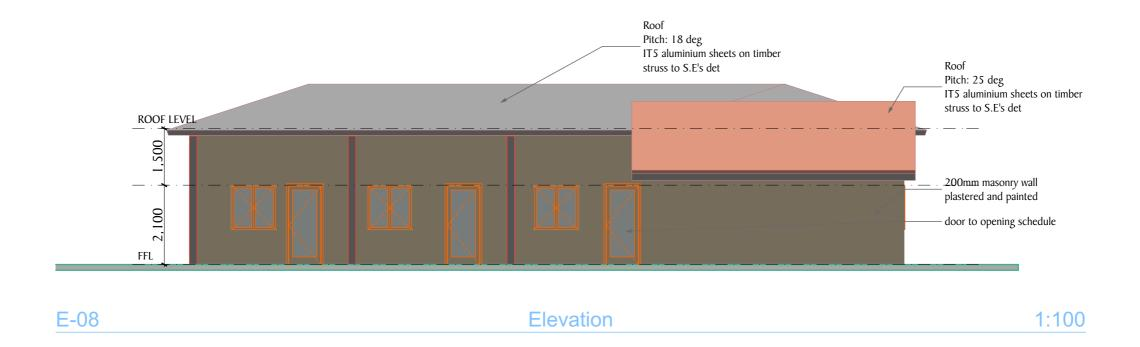


Scale 1:100	Drawing title Building Section
Date September 2018	Drawing No.
	Project No.
Drawn By: OM	
Reviewed and Approved by:	

1:100









All dimensions are in mm unless stated Any discrepancies in the drawings should be reported to the consultants before the contractor commences work on site. All drawings and concepts remain the property of IOM

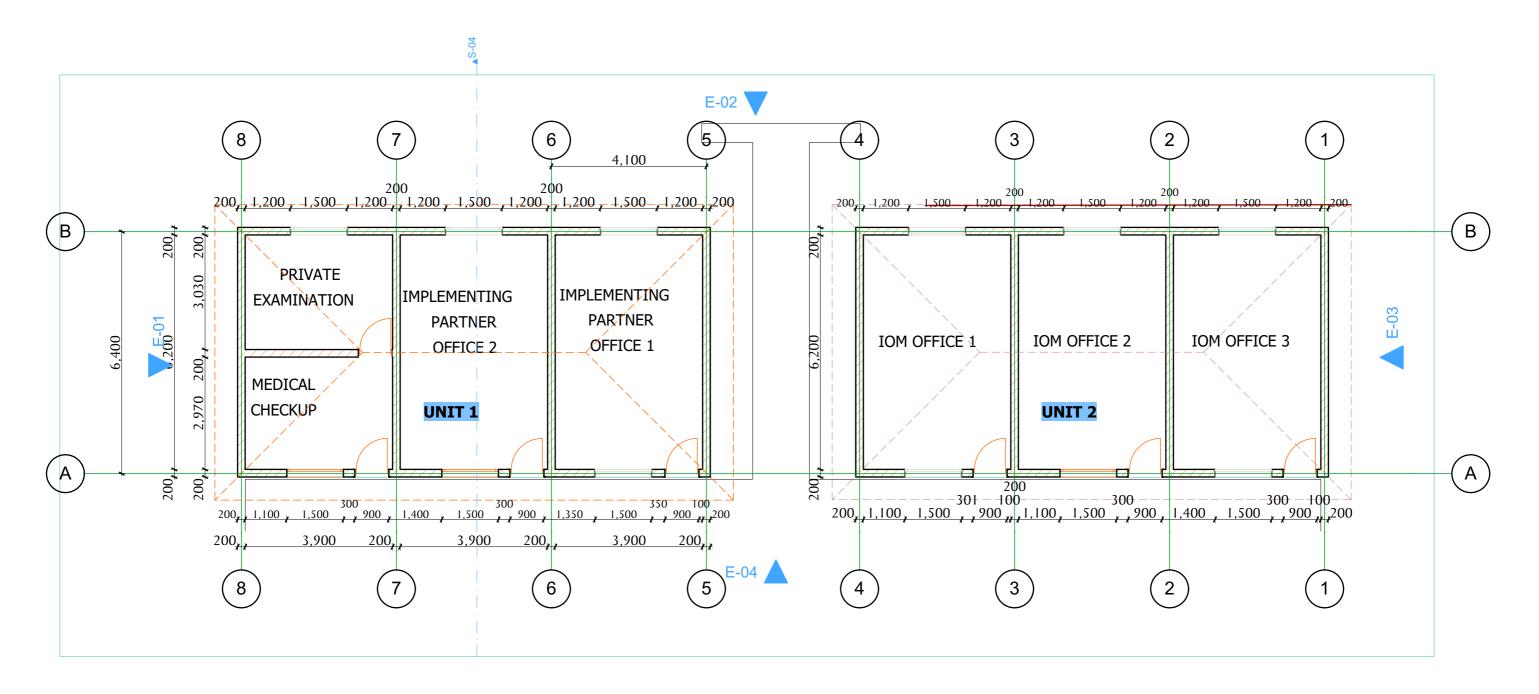






Scale 1:100	Drawing title ELEV 06 & 08
Date September 2018	Drawing No.
	Project No.
Drawn By: OM	
Reviewed and Approved by:	





0. Ground Floor (8) 1:100

NOTE

All dimensions are in mm unless stated Any discrepancies in the drawings should be reported to the consultants before the contractor commences work on site. All drawings and concepts remain the property of IOM

PROPOSED KISMAYO FEMALE TRANSITION CENTRE

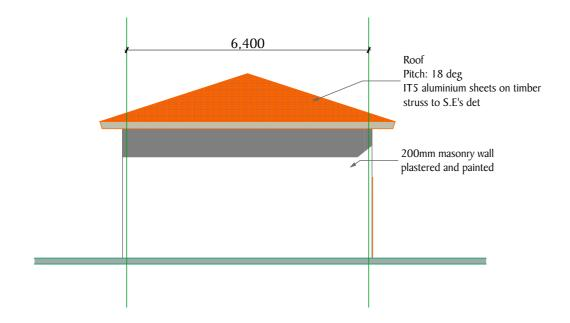


AIA ARCHITECTS LTD
Architects & Interior designers.
P.O.BOX 13310 NAIROBI.
TEL 02-3870953.

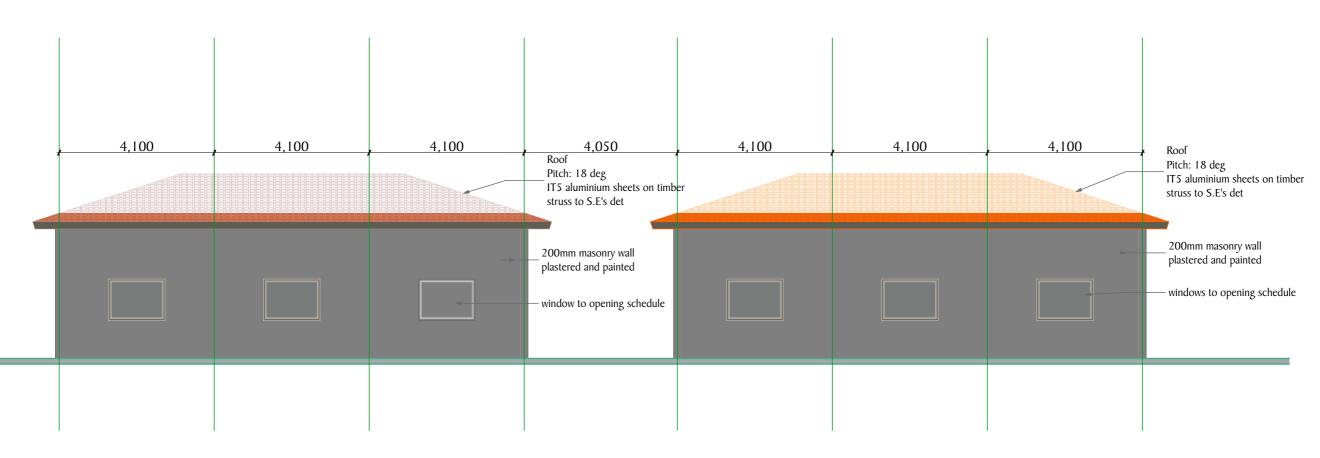


Scale 1:100	Drawing title Plan
Date September 2018	Drawing No.
	Project No.
Drawn By: OM	
Reviewed and Approved by:	





E-01 Elevation (1) 1:100



E-02 Elevation (1) 1:100

NOTE

All dimensions are in mm unless stated Any discrepancies in the drawings should be reported to the consultants before the contractor commences work on site. All drawings and concepts remain the property of IOM PROPOSED KISMAYO FEMALE
TRANSITION CENTRE



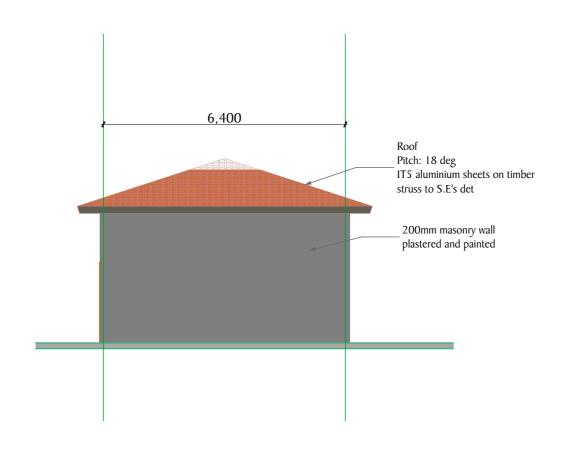
BENEFICIARY:

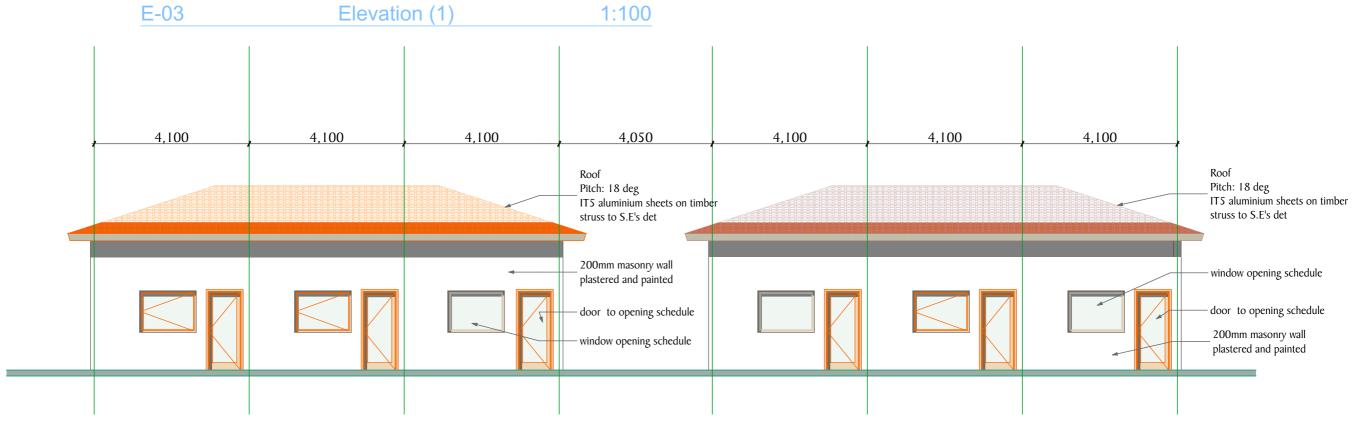




Scale 1:100	Drawing title Elevation 1 & 2
Date September 2018	Drawing No.
	Project No.
Drawn By: OM	
Reviewed and Approved by:	







E-04 Elevation (1) 1:100

NOTES

All dimensions are in mm unless stated Any discrepancies in the drawings should be reported to the consultants before the contractor commences work on site. All drawings and concepts remain the property of IOM

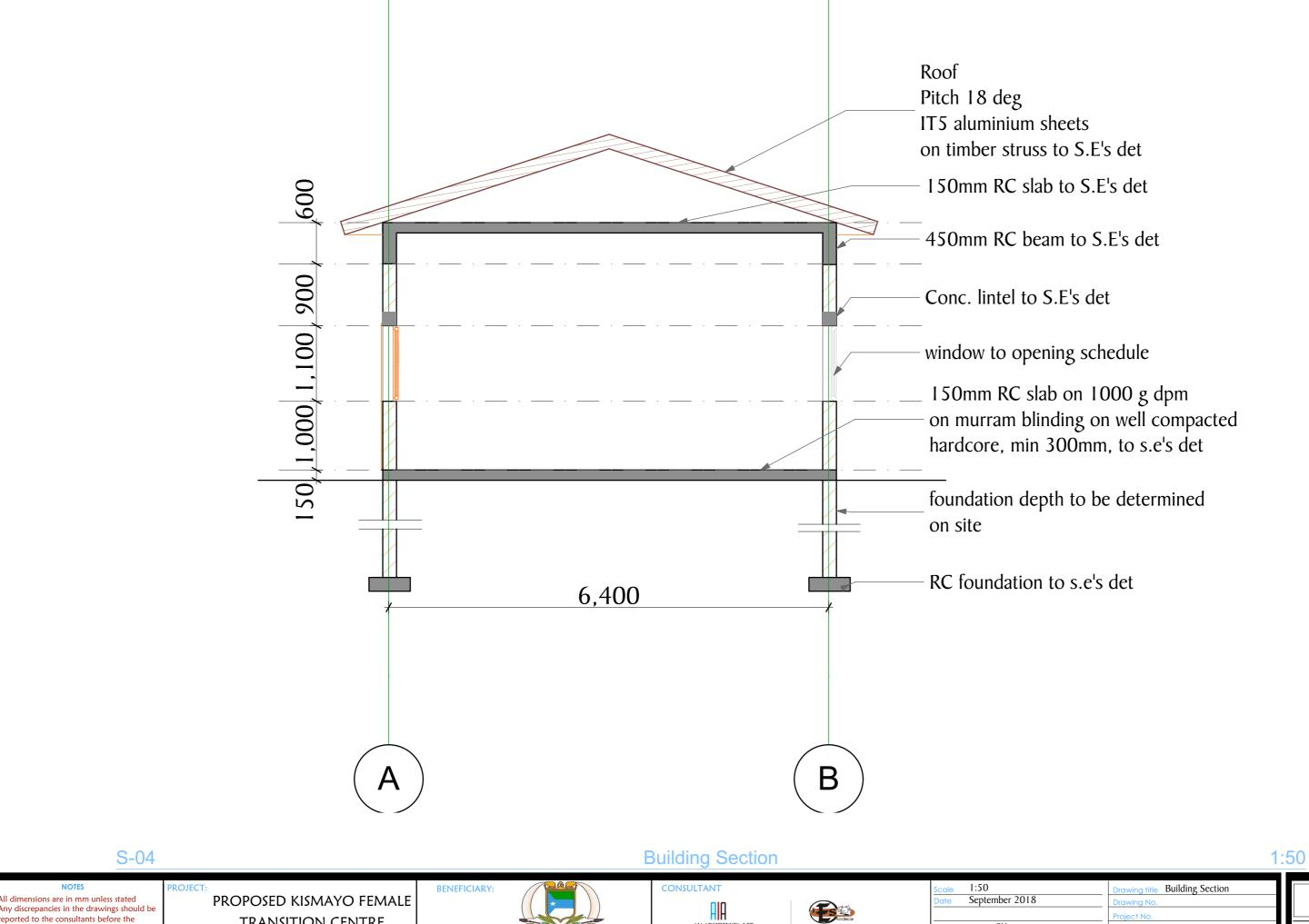






Scale 1:100	Drawing title Elevations 3 & 4
Date September 2018	Drawing No.
	Project No.
Drawn By: OM	
Reviewed and Approved by:	





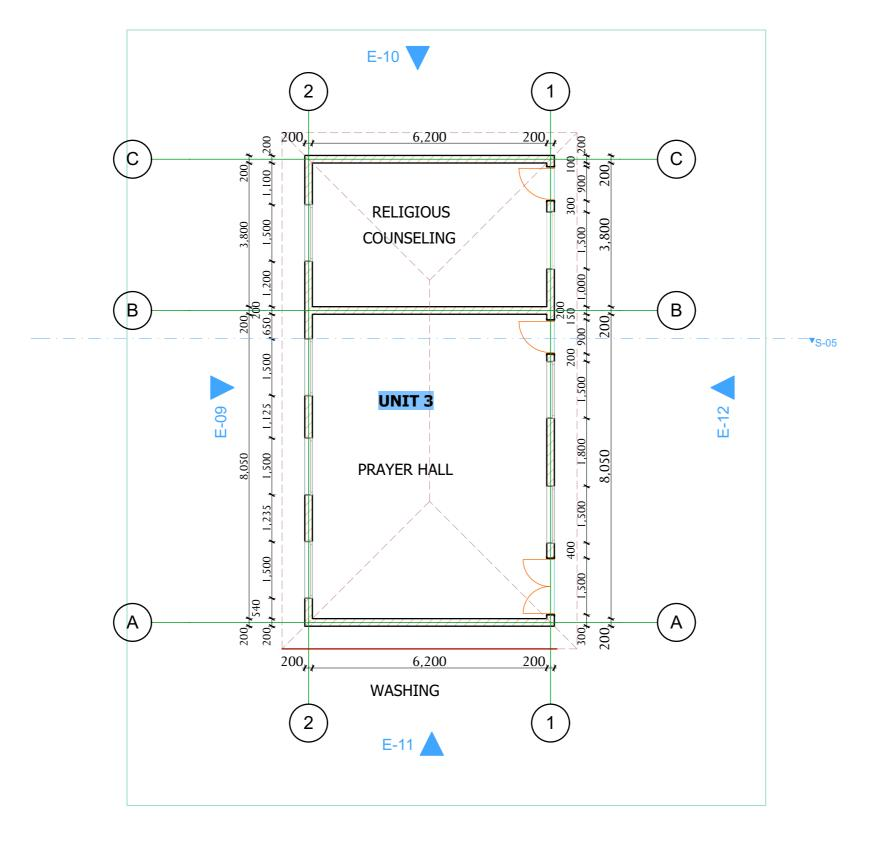
Any discrepancies in the drawings should be reported to the consultants before the contractor commences work on site.

TRANSITION CENTRE





Scale 1:50	Drawing title Building Section
Date September 2018	Drawing No.
	Project No.
Drawn By: OM	
Reviewed and Approved by:	



0. Ground Floor (4) 1:100

NOTES

All dimensions are in mm unless stated Any discrepancies in the drawings should be reported to the consultants before the contractor commences work on site. All drawings and concepts remain the property of IOM

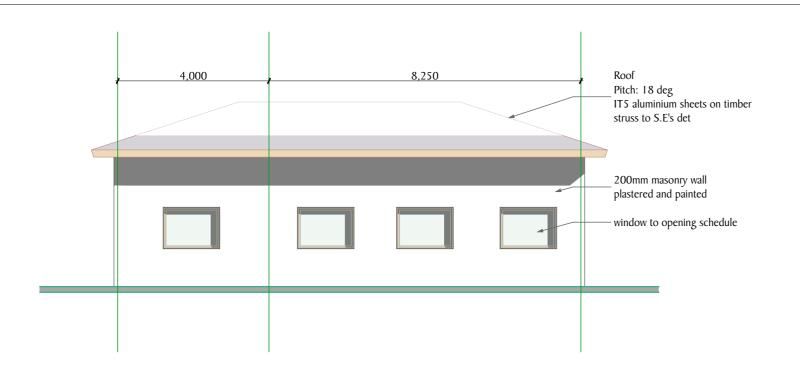


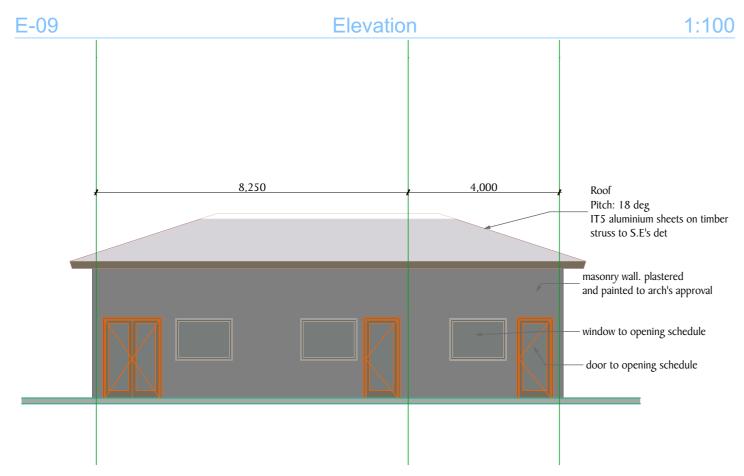




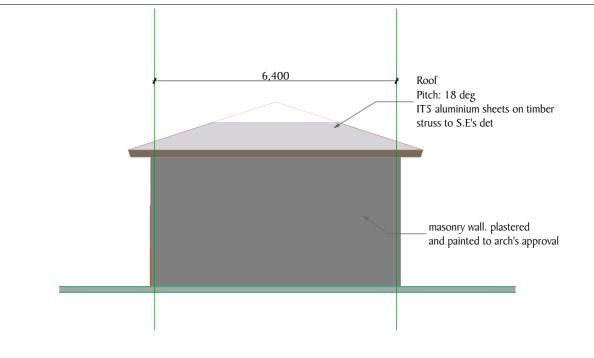
Scale 1:100	Drawing title Floor plan
Date September 2018	Drawing No.
	Project No.
Drawn By: OM	
Reviewed and Approved by:	



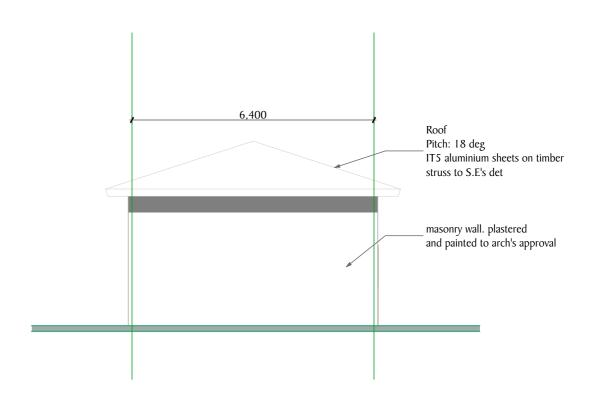




E-12 Elevation 1:100



E-10 Elevation 1:100



E-11 Elevation 1:100

NOTES

All dimensions are in mm unless stated Any discrepancies in the drawings should be reported to the consultants before the contractor commences work on site. All drawings and concepts remain the property of IOM

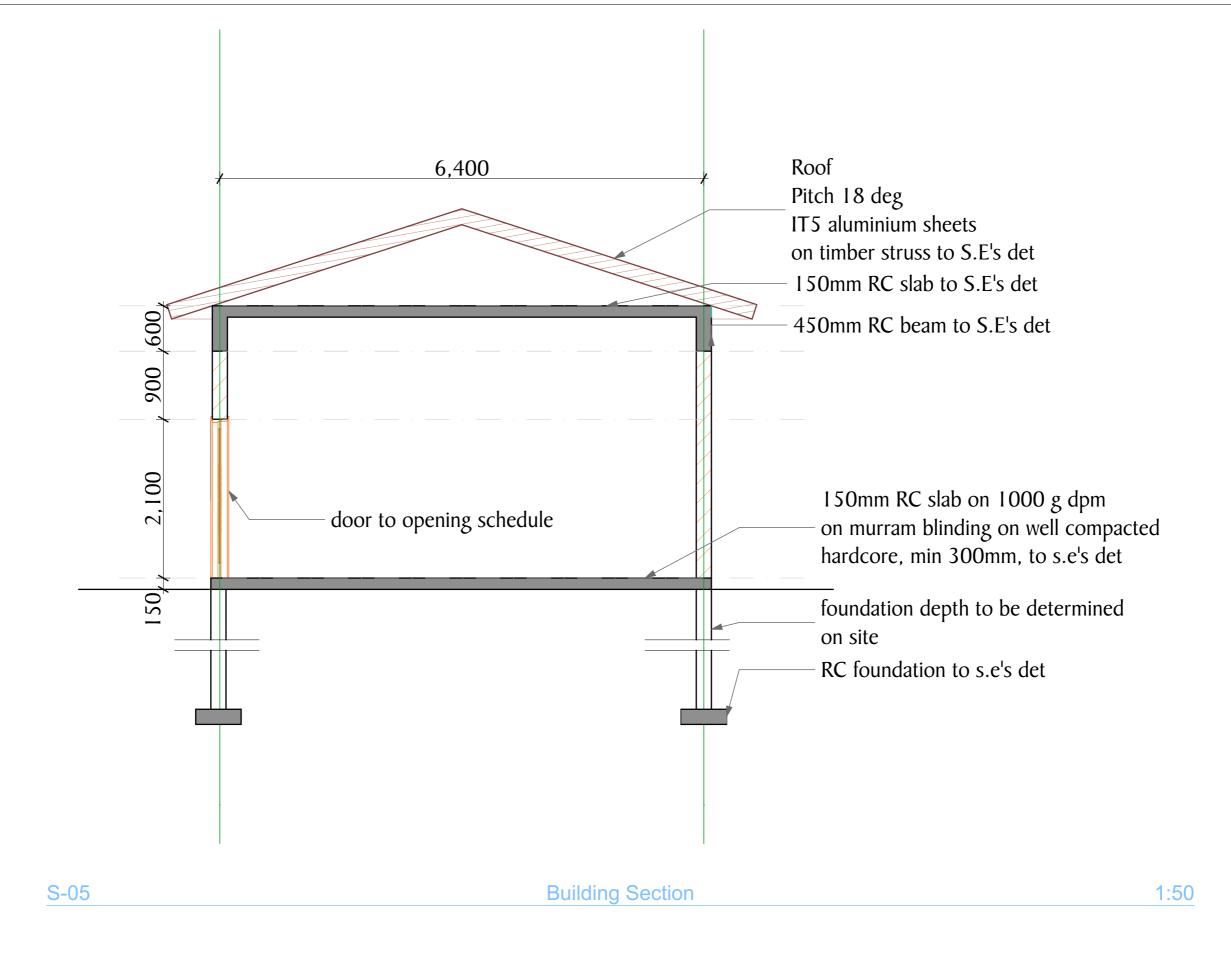






Scale 1:100	Drawing title Elevations 09-12
Date September 2018	Drawing No.
	Project No.
Drawn By: OM	
Reviewed and Approved by:	





NOTE


All dimensions are in mm unless stated Any discrepancies in the drawings should be reported to the consultants before the contractor commences work on site. All drawings and concepts remain the property of IOM

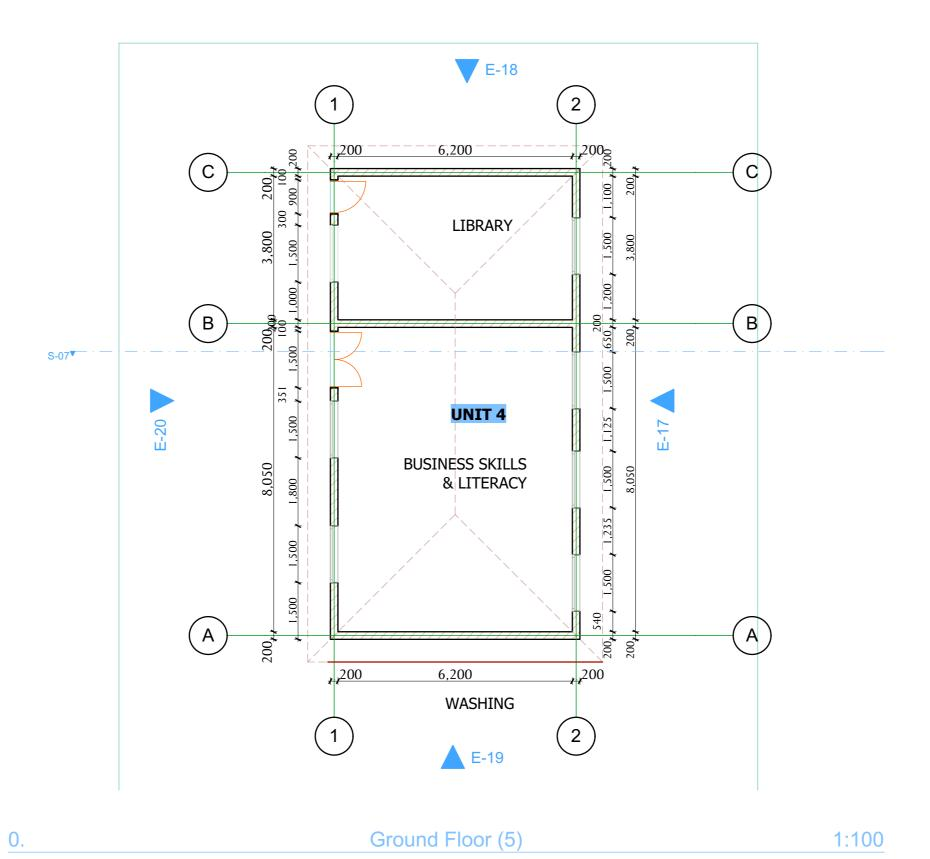






Scale 1:50	Drawing title Building Section
Date September 2018	Drawing No.
	Project No.
Drawn By: OM	
Reviewed and Approved by:	





NOTE

All dimensions are in mm unless stated Any discrepancies in the drawings should be reported to the consultants before the contractor commences work on site. All drawings and concepts remain the property of IOM PROPOSED KISMAYO FEMALE
TRANSITION CENTRE

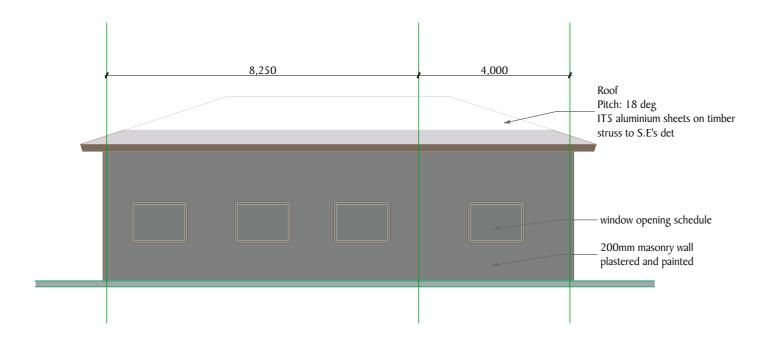
JUBBALAND STATE AUTHORITY

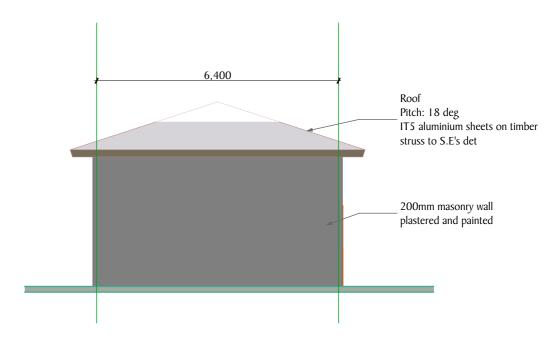




Scale 1:100	Drawing title Plan
Date September 2018	Drawing No.
	Project No.
Drawn By: OM	
Reviewed and Approved by:	





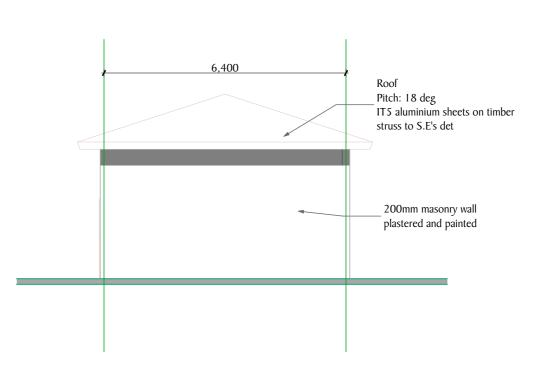


Elevation

E-17

Roof
Pitch: 18 deg
IT5 aluminium sheets on timber struss to S.E's det

window opening schedule
200mm masonry wall
plastered and painted



E-20 Elevation 1:100

E-19 Elevation 1:100

NOTES

All dimensions are in mm unless stated Any discrepancies in the drawings should be reported to the consultants before the contractor commences work on site. All drawings and concepts remain the property of IOM

PROPOSED KISMAYO FEMALE
TRANSITION CENTRE





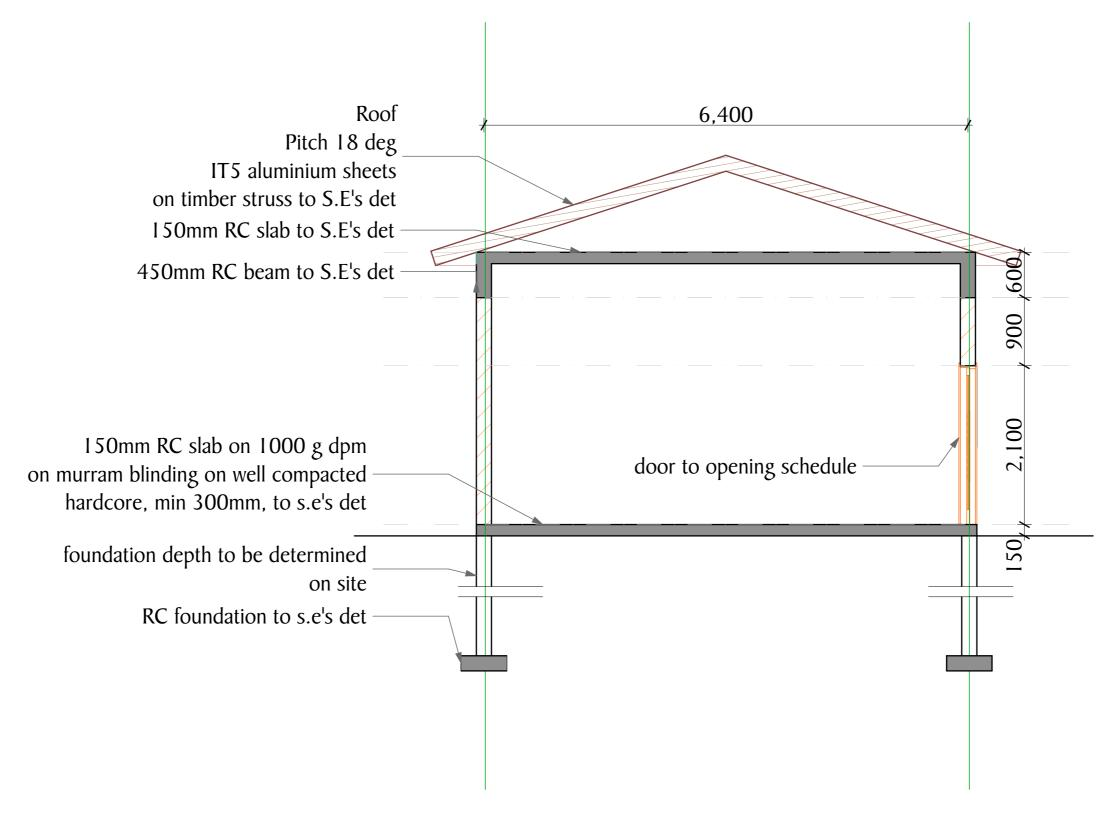


E-18

Scale 1:100	Drawing title Elevations
Date September 2018	Drawing No.
	Project No.
Drawn By: OM	
Reviewed and Approved by:	



1:100



S-07 Building Section 1:50

NOTE

All dimensions are in mm unless stated Any discrepancies in the drawings should be reported to the consultants before the contractor commences work on site. All drawings and concepts remain the property of IOM PROPOSED KISMAYO FEMALE
TRANSITION CENTRE



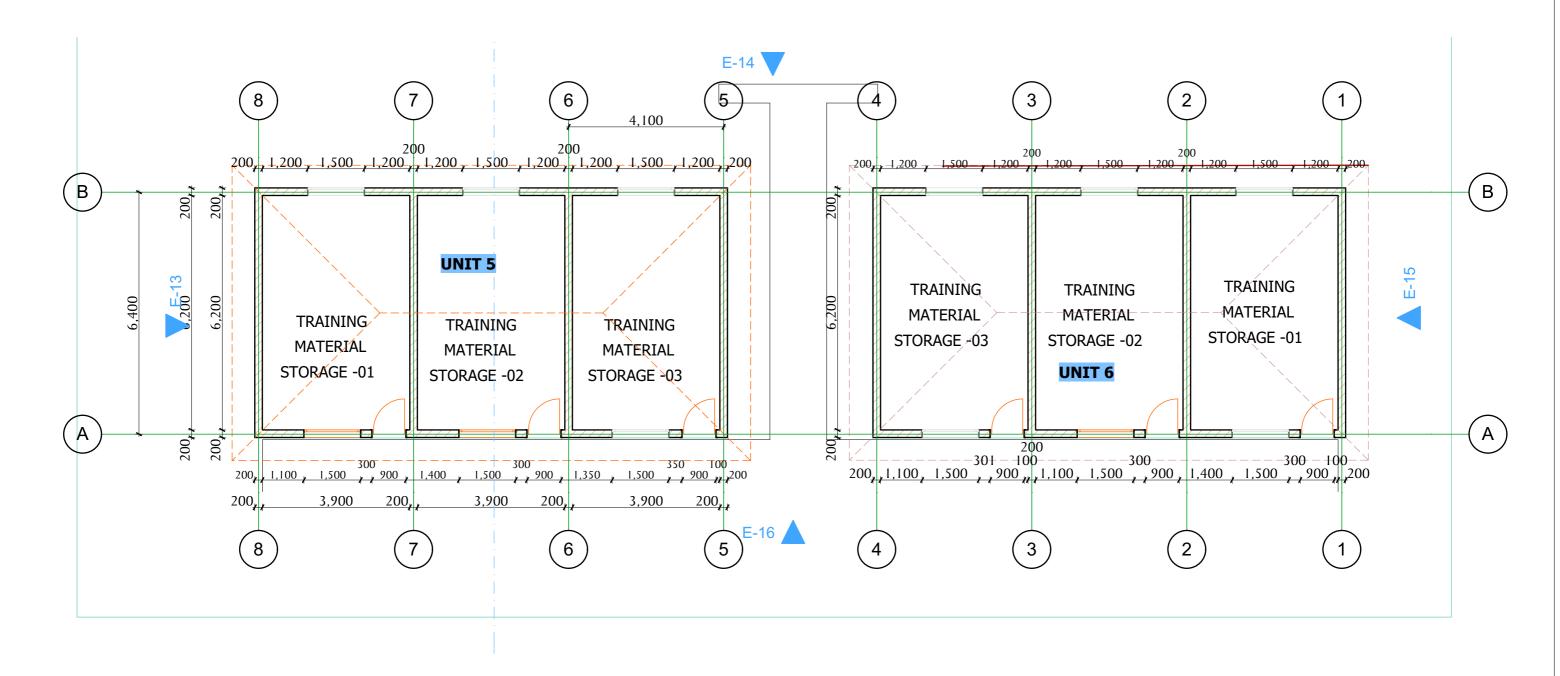
BENEFICIARY:





Scale 1:50	Drawing title Section
Date September 2018	Drawing No.
	Project No.
Drawn By: OM	
Reviewed and Approved by:	





0. Ground Floor (9) 1:100

NOTE

All dimensions are in mm unless stated Any discrepancies in the drawings should be reported to the consultants before the contractor commences work on site. All drawings and concepts remain the property of IOM

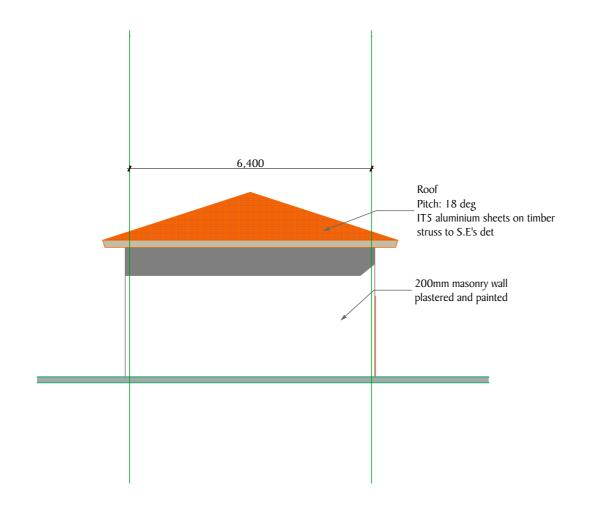




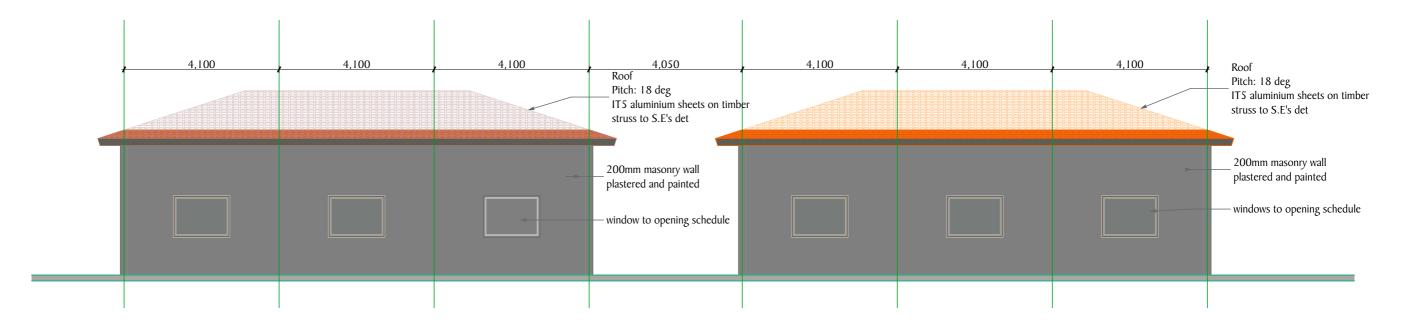


Scale 1:100	Drawing title Plan
Date September 2018	Drawing No.
	Project No.
Drawn By: OM	
Reviewed and Approved by:	





E-13 Elevation 1:100



E-14 Elevation 1:100

NOTES

All dimensions are in mm unless stated Any discrepancies in the drawings should be reported to the consultants before the contractor commences work on site. All drawings and concepts remain the property of IOM

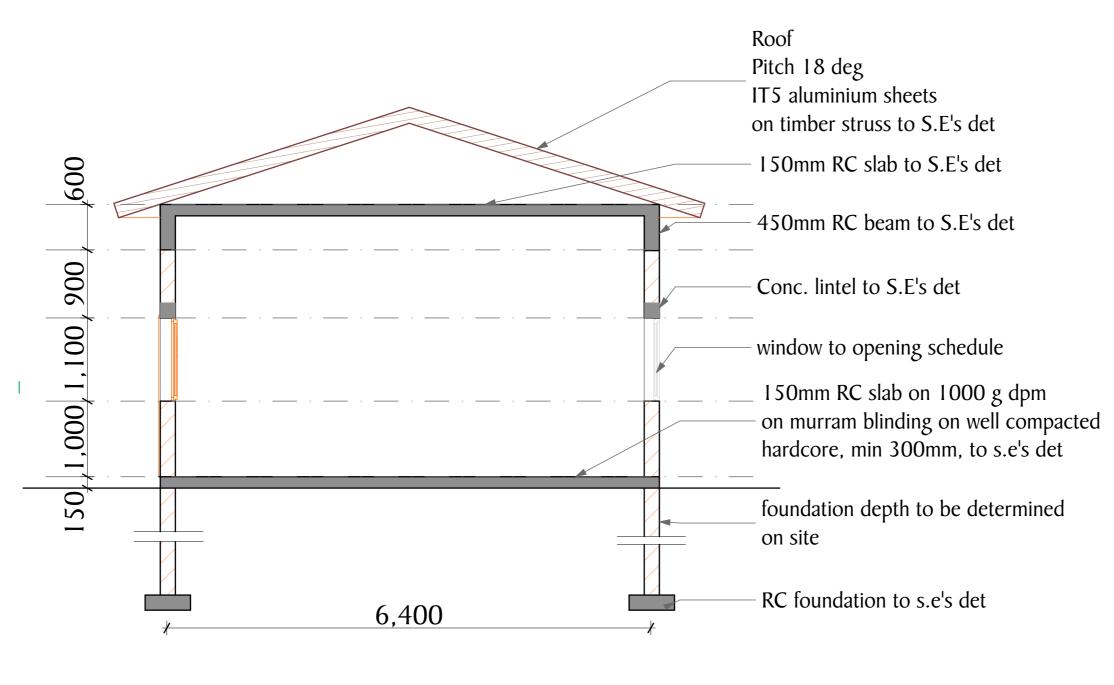






Scale 1:100	Drawing title Elevations
Date September 2018	Drawing No.
	Project No.
Drawn By: OM	
Reviewed and Approved by:	





S-06 Building Section 1:50

NOTE

All dimensions are in mm unless stated Any discrepancies in the drawings should be reported to the consultants before the contractor commences work on site. All drawings and concepts remain the property of IOM

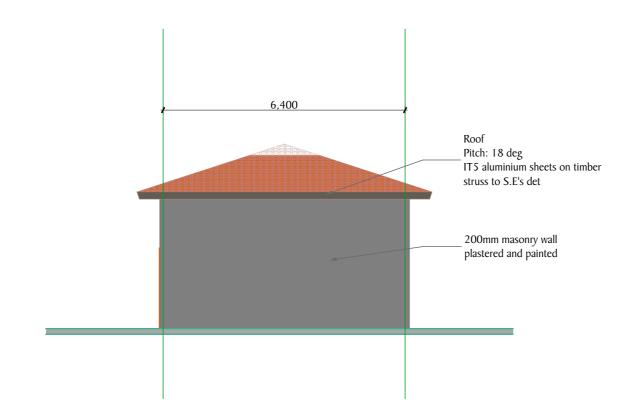




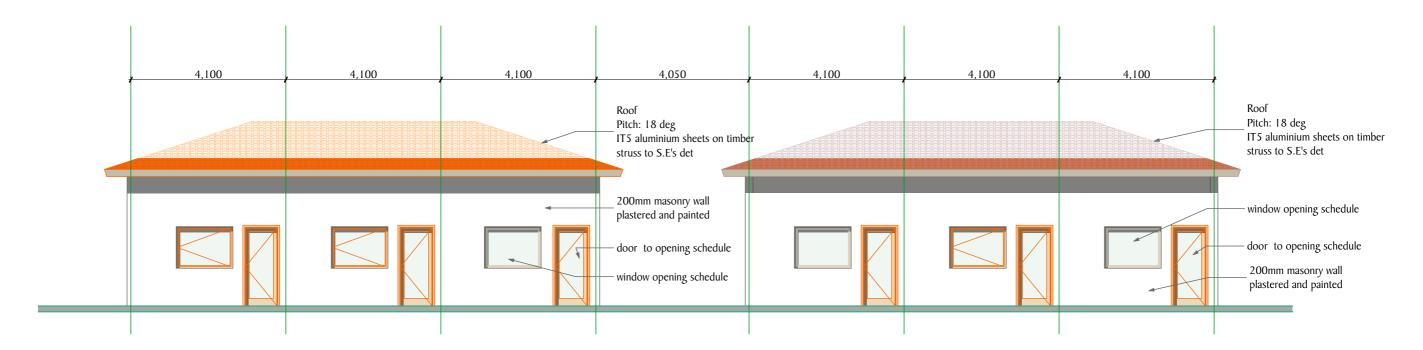


Scale 1:50	Drawing title Section
Date September 2018	Drawing No.
	Project No.
Drawn By: OM	
Reviewed and Approved by:	





E-15 Elevation 1:100



E-16 Elevation 1:100

NOTES

All dimensions are in mm unless stated Any discrepancies in the drawings should be reported to the consultants before the contractor commences work on site. All drawings and concepts remain the property of IOM PROPOSED KISMAYO FEMALE
TRANSITION CENTRE



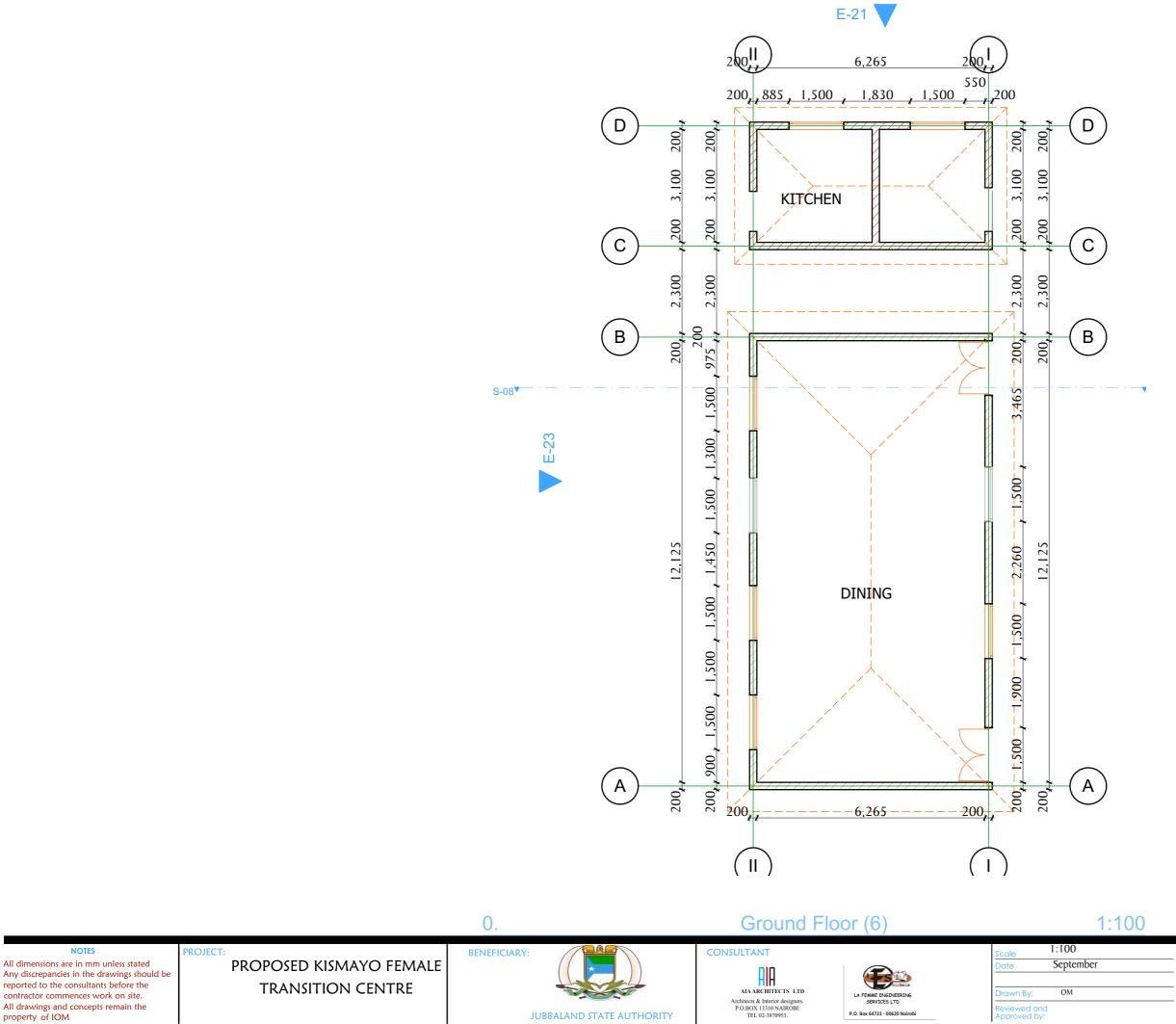
BENEFICIARY:





Scale 1:100	Drawing title Elevation
Date September 2018	Drawing No.
	Project No.
Drawn By: OM	
Reviewed and Approved by:	



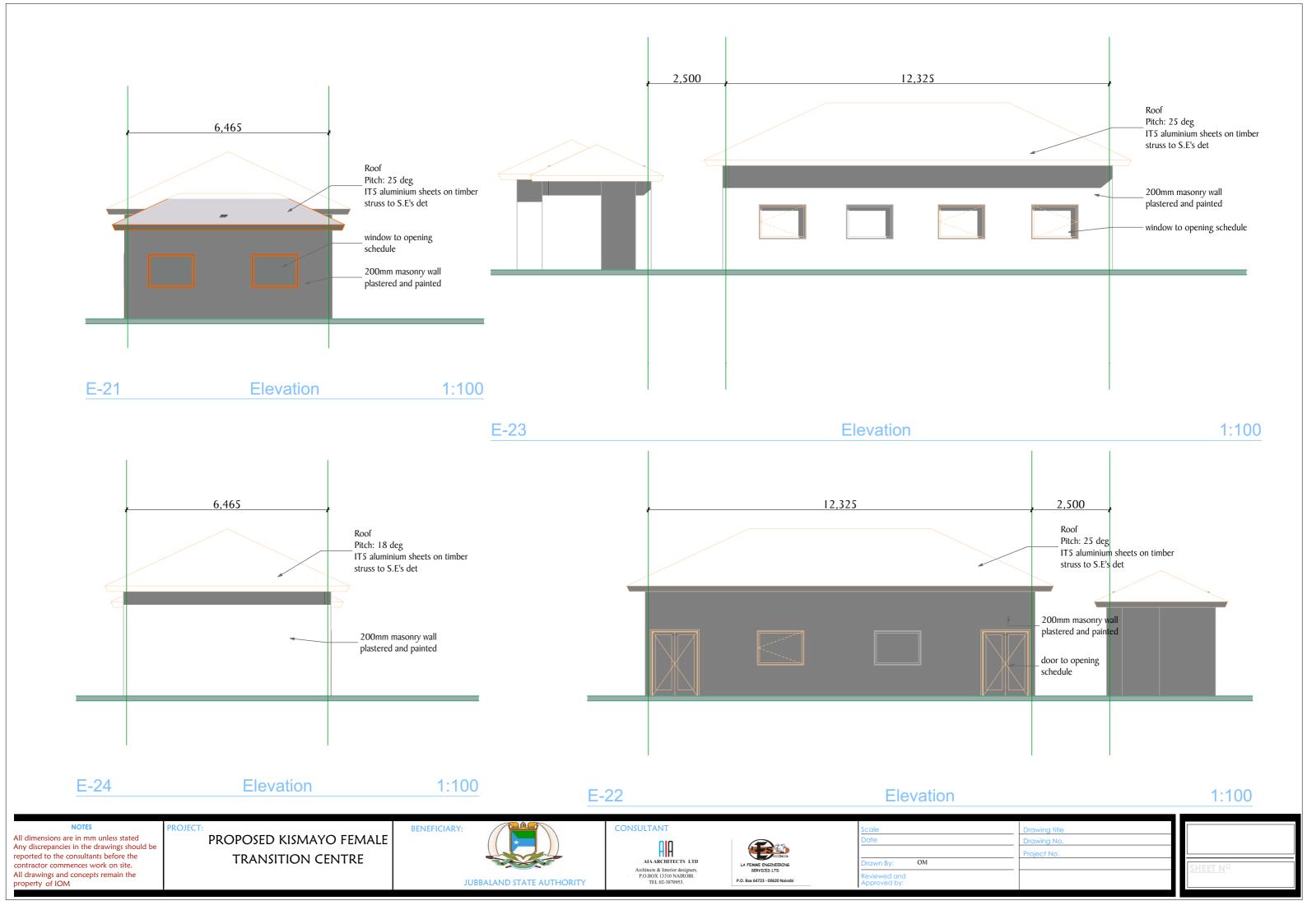


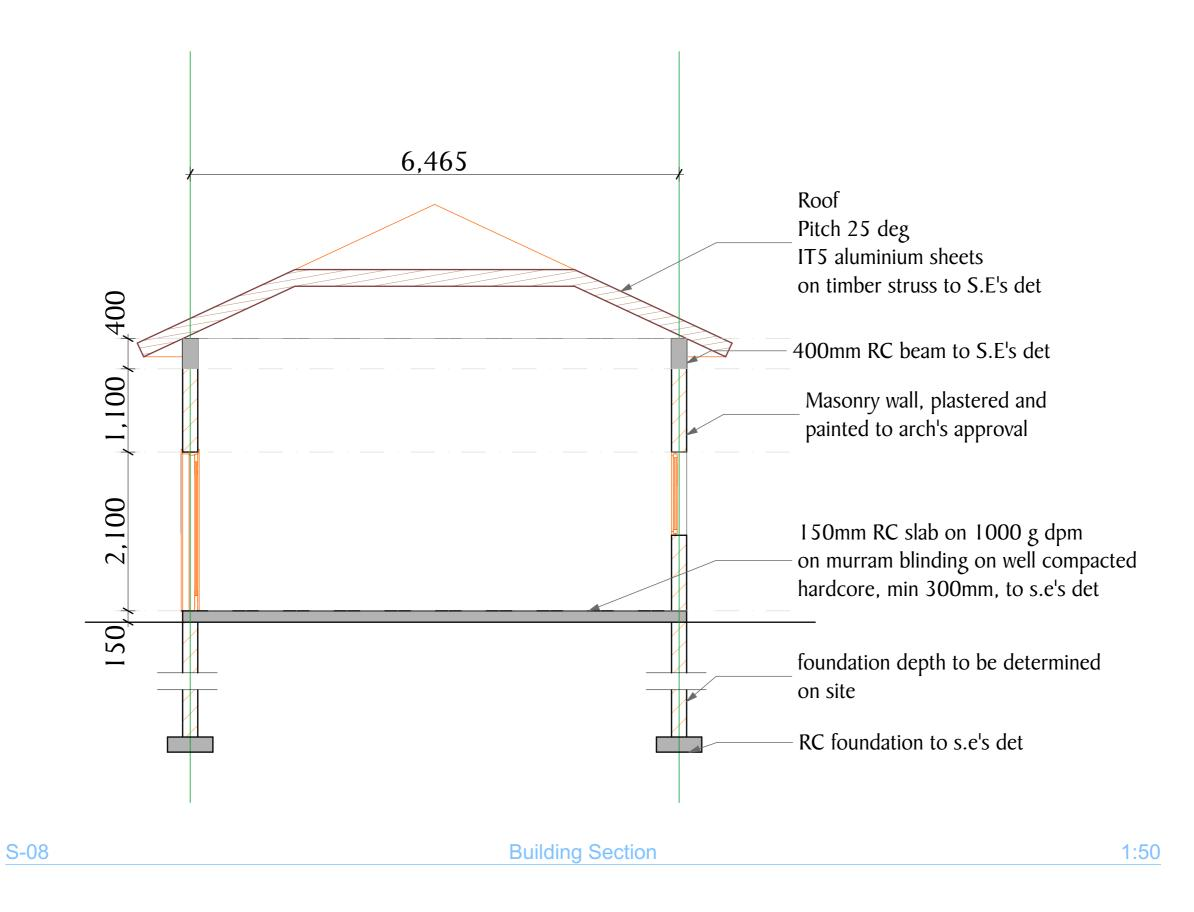
Any discrepancies in the drawings should be reported to the consultants before the contractor commences work on site. All drawings and concepts remain the property of IOM



Scale 1:100	Drawing title Plan
Date September	Drawing No.
	Project No.
Drawn By: OM	
Reviewed and Approved by:	







NOTE


All dimensions are in mm unless stated Any discrepancies in the drawings should be reported to the consultants before the contractor commences work on site. All drawings and concepts remain the property of IOM

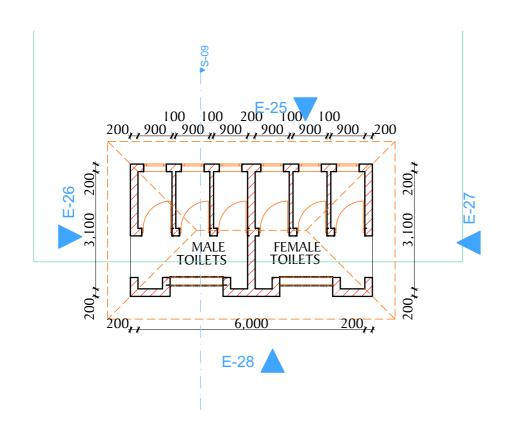


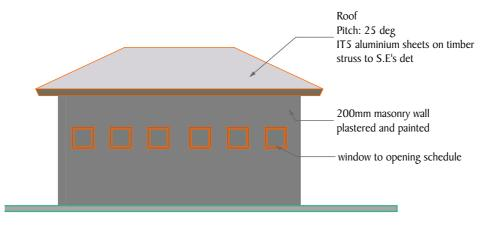




Scale 1:50	Drawing title Section
Date September 2018	Drawing No.
	Project No.
Drawn By: OM	
Reviewed and Approved by:	







Roof
Pitch: 25 deg
IT5 aluminium sheets on timber struss to S.E's det

200mm masonry wall plastered and painted

E-25 Elevation 1:100

E-26 Elevation 1:100

## 0. Ground Floor (7)

Roof
Pitch 25 deg
IT5 aluminium sheets
on timber struss to S.E's det

400mm RC beam to S.E's det

Masonry wall, plastered and
painted to arch's approval

150mm RC slab on 1000 g dpm
on murram blinding on well compacted
hardcore, min 300mm, to s.e's det

Roof
Pitch: 25 deg
ITS aluminium sheets on timber struss to S.E's det

200mm masonry wall plastered and painted

Roof
Pitch: 25 deg
IT5 aluminium sheets on timber
struss to S.E's det

200mm masonry wall
plastered and painted

E-27 Elevation 1:100

E-28 Elevation 1:100

S-09 Building Section 1:100

NOTE

All dimensions are in mm unless stated Any discrepancies in the drawings should be reported to the consultants before the contractor commences work on site. All drawings and concepts remain the property of IOM

,000

1,500

009

PROPOSED KISMAYO FEMALE TRANSITION CENTRE

RC foundation to s.e's det



JUBBALAND STATE AUTHORITY

1:100





Scale 1:100	Drawing title TOILETS
Date SEPTEMBER 2018	Drawing No.
	Project No.
Drawn By: OM	
Reviewed and Approved by:	

