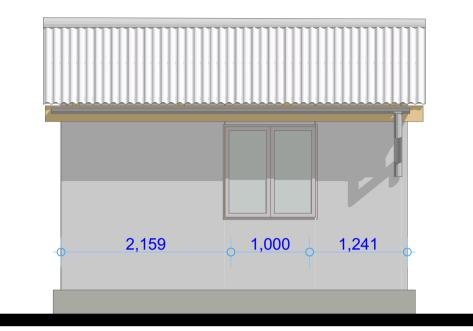


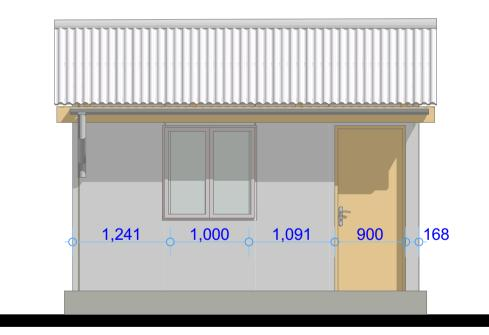
# **FLOOR LAYOUT**

PROJECT.	SHEET TITLE:	SCALE DATE	FEB . 2018	DRAWING TITLE :	CARTAKERS ROOM
PROPOSED BOREHOLE REHAB	FLOOR LAYOUT	DESIGNED BY:	W.D	DRAWING N <sup>o</sup> :	<u>SHEET Nº:</u>
		DRAWN BY :		PROJECT Nº:	—
DRAWINGS		REVIEWED BY:			
		APPROVED BY:			

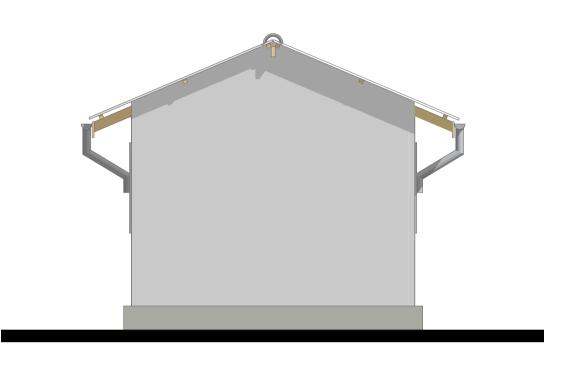
-

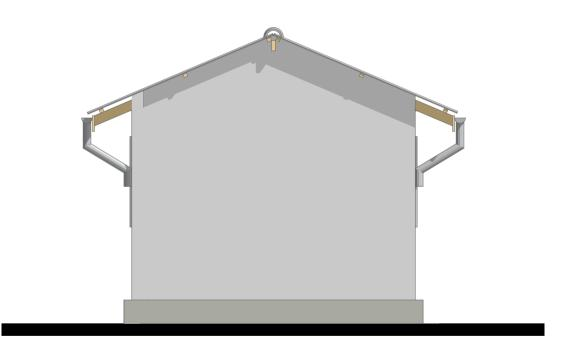


**SOUTH ELEVATION** 



**NORTH ELEVATION** 





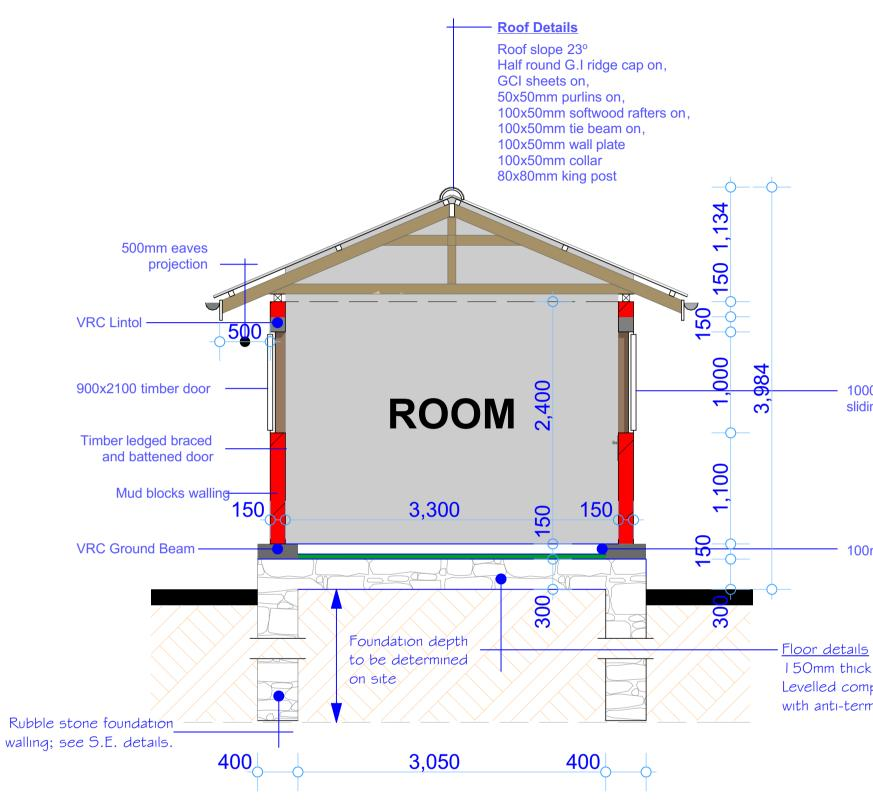
PROPOSED BOREHOLE REHAB DRAWINGS	SHEET TITLE: ELEVATIONS	SCALE DATE DESIGNED BY DRAWN BY : REVIEWED BY APPROVED BY
-------------------------------------	----------------------------	--

-

### **EAST ELEVATION**

## **WEST ELEVATION**

		_	
		DRAWING TITLE:	CARTAKERS ROOM
	FEB . 2018	]	CARTAKERS ROOM
		DRAWING Nº:	
ED BY:	W.D		<u>SHEET N<sup>o</sup>:</u>
BY:		PROJECT Nº:	
ED BY:		]	
VED BY:		]	
		·	



## **SECTIONAL ELEVATION**

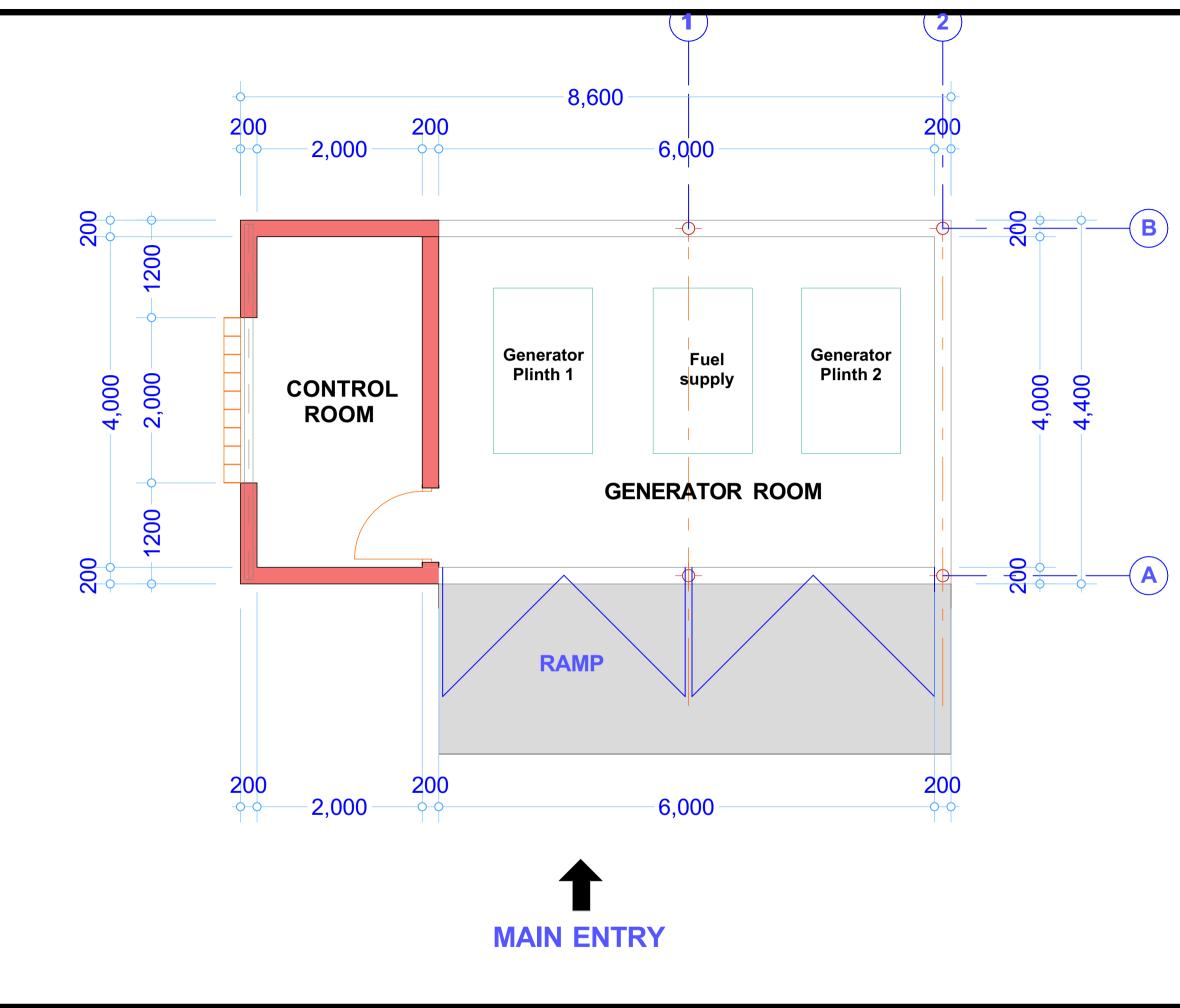
PROJECT.	SHEET TITLE:	SCALE	DRAWING TITLE:	CARTAKERS ROOM
		DATE FEB . 2018		CARTAKERS ROOM
PROPOSED BOREHOLE REHAB	SECTION		DRAWING N <sup>o</sup> :	
	SECTION	DESIGNED BY: W.D		SHEET Nº:
DRAWINGS		DRAWN BY :	PROJECT Nº:	
		REVIEWED BY:		
		APPROVED BY:		

-

1000x1200 aluminium sliding window

100mm concrete slab

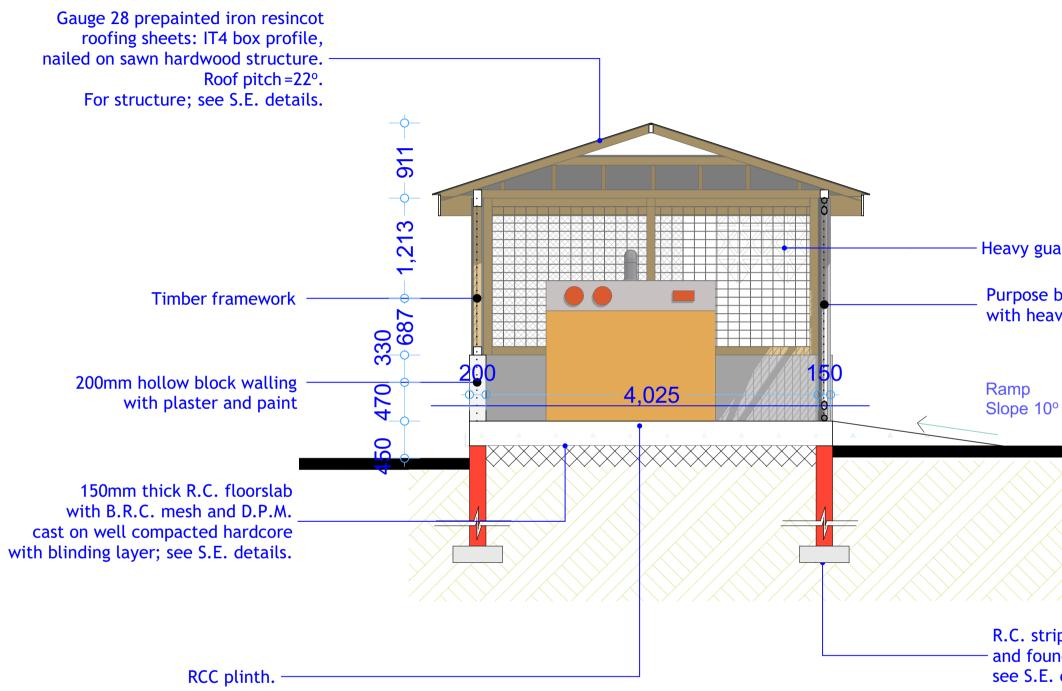
Floor details I 50mm thick compacted hardcore fill on, Levelled compacted formation level with anti-termite treatment



PROJECT.		SCALE DATE
PROPOSED BOREHOLE REHAB DRAWINGS	FLOOR LAYOUT	DESIGNED I DRAWN BY REVIEWED APPROVED
		·

-

		DRAWING TITLE:	
	FEB . 2018		GENERATOR SHED
		DRAWING N <sup>o</sup> :	
ED BY:	W.D		<u>SHEET N<sup>o</sup>:</u>
BY:		PROJECT N <sup>o</sup> :	
/ED BY:		1	
VED BY:			



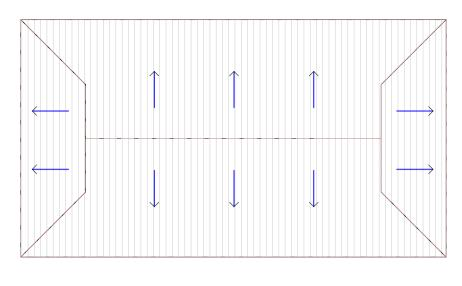


Heavy guage fabric mesh wire

Purpose built CHS gate with heavy duty fabric mesh

R.C. strip footing and foundation walling, see S.E. details.

		DRAWING TITLE:	
	FEB . 2018		GENERATOR SHED
		DRAWING N <sup>0</sup> :	
D BY:	W.D		<u>Sheet nº:</u>
Υ:		PROJECT N <sup>o</sup> :	
D BY:			
D BY:			



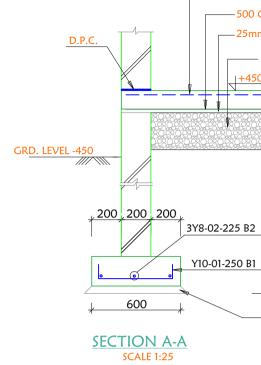
### **ROOF PLAN**



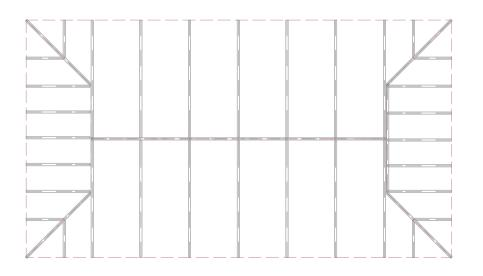
 $\longrightarrow$ 

-

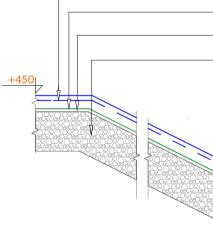
**Direction of fall** 



FOUNDATION FOOTING DETAIL



**TRUSS LAYOUT** 



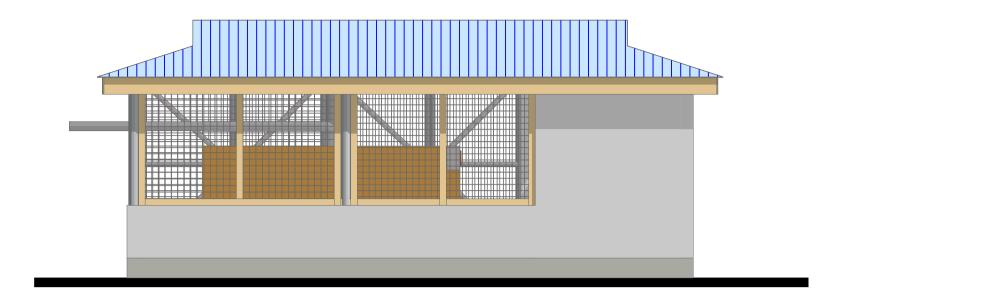
SECTION D-D SCALE 1:25

### RAMP DETAILS

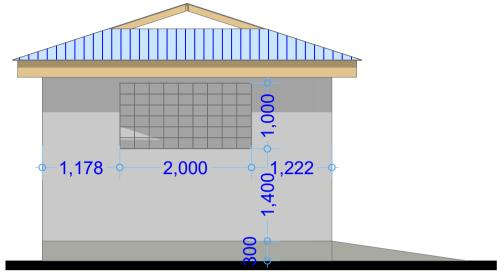
PROJECT.	SHEET TITLE:	SCALE DATE FEB . 2018	DRAWING TITLE:	GENERATOR SHED
PROPOSED BOREHOLE REHAB	DETAILS	DESIGNED BY: W.D	DRAWING Nº:	<u>SHEET N<sup>o</sup>:</u>
DRAWINGS		DRAWN BY :	PROJECT Nº:	
		REVIEWED BY:		
		APPROVED BY:		

### \_ B.R.C. MESH A142 -500 GAUGE POLYTHENE D.P.M. 25mm MURRAM BLINDING 250mmTHK. MIN. WELL COMPACTED HARDCORE +450 DETERMINED ON SITE MIN.1200 200 204 50mm CONCRETE BLINDING

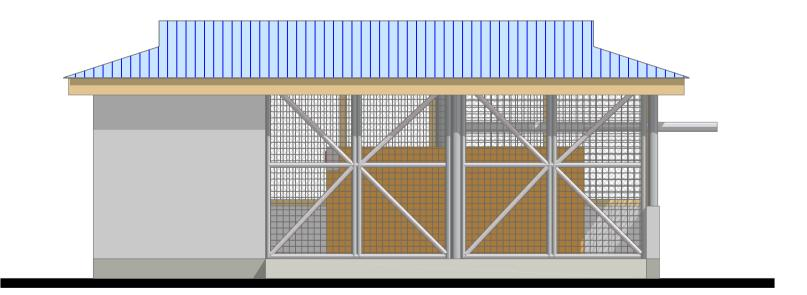
– B.R.C. MESH A142 - 500 GAUGE POLYTHENE D.P.M. – 25mm MURRAM BLINDING - 250mmTHK. MIN. WELL COMPACTED HARDCORE +0.00



**SOUTH ELEVATION** 



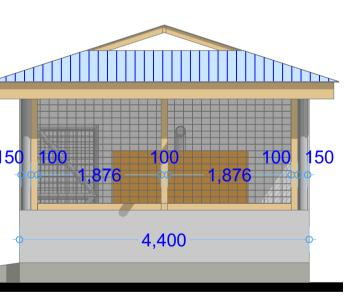
150



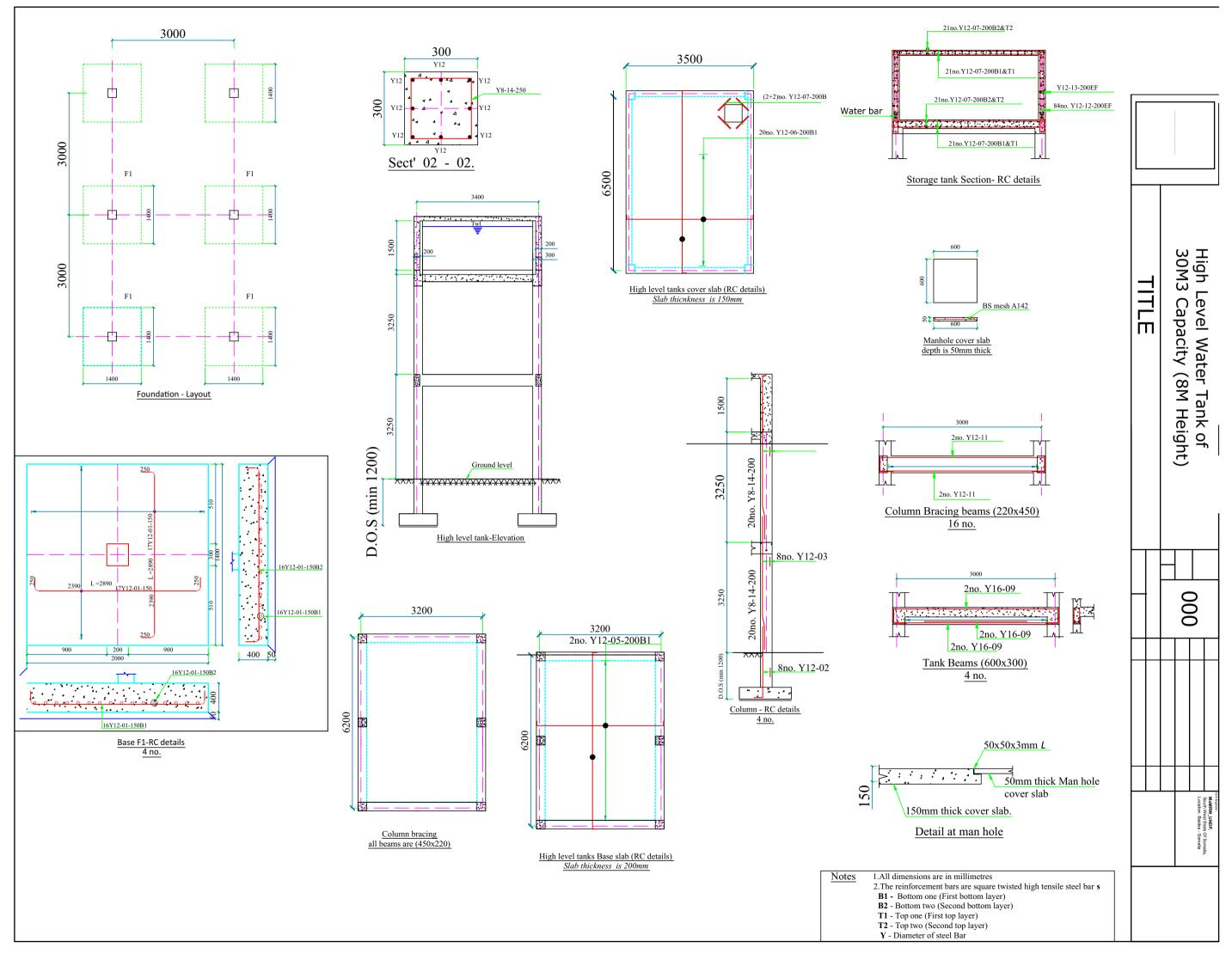
### **NORTH ELEVATION**

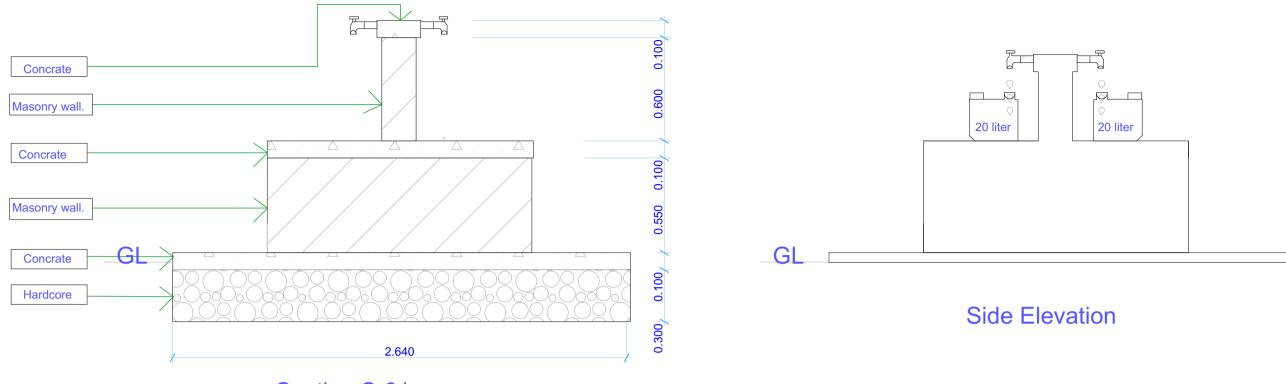
PROJECT.	SHEET TITLE:	SCALE DATE FEB . 2018	DRAWING TITLE:	GENERATOR SHED
PROPOSED BOREHOLE REHAB	ELEVATION	DESIGNED BY: W.D	DRAWING Nº:	<u>SHEET Nº:</u>
DRAWINGS		DRAWN BY : REVIEWED BY:	PROJECT N <sup>0</sup> :	
		APPROVED BY:		

### EAST ELEVATION

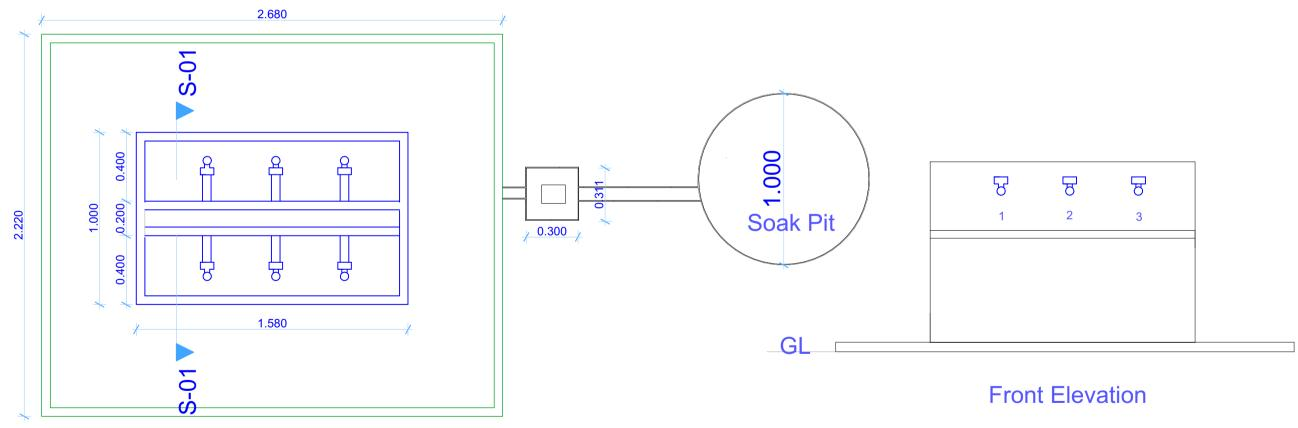


### **WEST ELEVATION**





Section S-01





-

		DRAWING TITLE:	
	FEB . 2018		WATER KIOSK
		DRAWING Nº:	
BY:	W.D		<u>SHEET N<sup>o</sup>:</u>
<b>(</b> :		<u>PROJECT N<sup>o</sup>:</u>	
BY:			
D BY:			